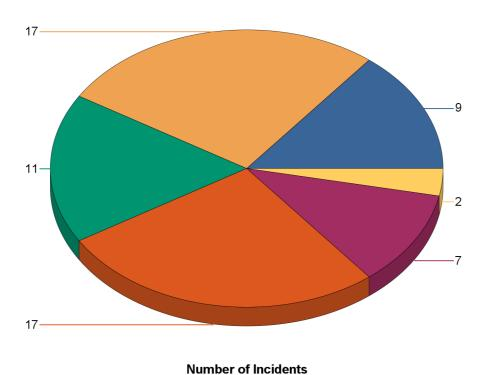
Report Period: 1/1/22 to 12/31/22

State: Utah

Fire Department: 03003 - Brigham City FD

Fire Incident Type	# of Fires	% of Fires	Group Fires	% of Group
Structure Fires (110 - 123)	17	26.98%	2,019	30.56%
Vehicle Fires (130 - 138)	11	17.46%	1,070	16.19%
Outside Fires (140 - 173)	26	41.27%	3,139	47.51%
All Other Fires (100)	9	14.29%	379	5.74%
Total Fires	63	100.00%	6,607	100.00%





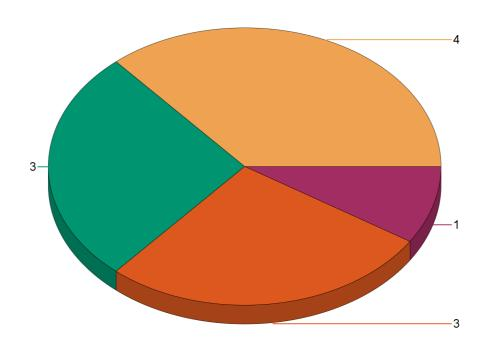
^{*} Legend shows Incident Type followed by Description (description shortened to 25 characters).

Report Period: 1/1/22 to 12/31/22

State: Utah

Fire Department: 03004 - Corinne FD

Fire Incident Type	# of Fires	% of Fires	Group Fires	% of Group
Structure Fires (110 - 123)	4	36.36%	2,019	30.56%
Vehicle Fires (130 - 138)	3	27.27%	1,070	16.19%
Outside Fires (140 - 173)	4	36.36%	3,139	47.51%
All Other Fires (100)	0	0.00%	379	5.74%
Total Fires	11	100.00%	6,607	100.00%



^{■ 11 -} Structure Fire ■ 13 - Mobile property (vehicle) fire ■ 14 - Natural vegetation fire ■ 15 - Outside rubbish fire

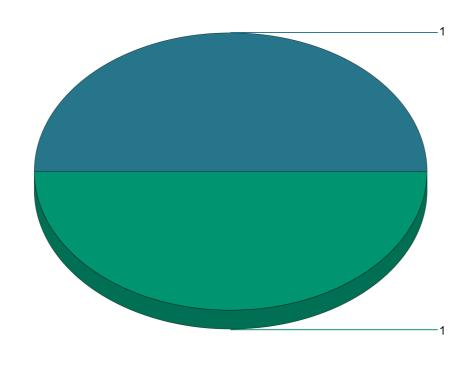
^{*} Legend shows Incident Type followed by Description (description shortened to 25 characters).

Report Period: 1/1/22 to 12/31/22

State: Utah

Fire Department: 03007 - Fielding FD

Fire Incident Type	# of Fires	% of Fires	Group Fires	% of Group
Structure Fires (110 - 123)	1	50.00%	2,019	30.56%
Vehicle Fires (130 - 138)	1	50.00%	1,070	16.19%
Outside Fires (140 - 173)	0	0.00%	3,139	47.51%
All Other Fires (100)	0	0.00%	379	5.74%
Total Fires	2	100.00%	6,607	100.00%



Number of Incidents

■ 12 - Fire in mobile property used as a fixed structure ■ 13 - Mobile property (vehicle) fire

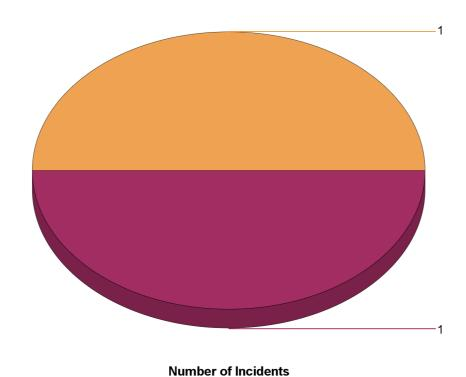
^{*} Legend shows Incident Type followed by Description (description shortened to 25 characters).

Report Period: 1/1/22 to 12/31/22

State: Utah

Fire Department: 03008 - Garland FD

Fire Incident Type	# of Fires	% of Fires	Group Fires	% of Group
Structure Fires (110 - 123)	1	50.00%	2,019	30.56%
Vehicle Fires (130 - 138)	0	0.00%	1,070	16.19%
Outside Fires (140 - 173)	1	50.00%	3,139	47.51%
All Other Fires (100)	0	0.00%	379	5.74%
Total Fires	2	100.00%	6,607	100.00%



^{■ 11 -} Structure Fire ■ 15 - Outside rubbish fire

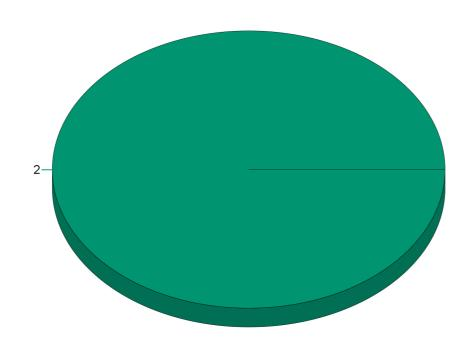
^{*} Legend shows Incident Type followed by Description (description shortened to 25 characters).

Report Period: 1/1/22 to 12/31/22

State: Utah

Fire Department: 03011 - Mantua FD

Fire Incident Type	# of Fires	% of Fires	Group Fires	% of Group
Structure Fires (110 - 123)	0	0.00%	2,019	30.56%
Vehicle Fires (130 - 138)	2	100.00%	1,070	16.19%
Outside Fires (140 - 173)	0	0.00%	3,139	47.51%
All Other Fires (100)	0	0.00%	379	5.74%
Total Fires	2	100.00%	6,607	100.00%



Number of Incidents

■ 13 - Mobile property (vehicle) fire

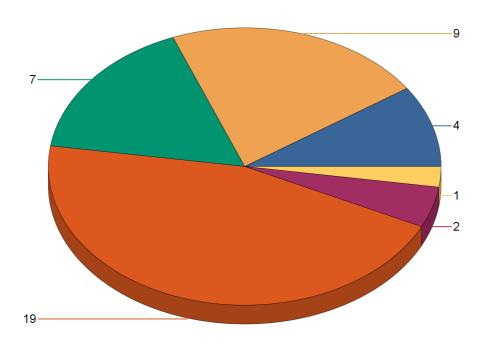
^{*} Legend shows Incident Type followed by Description (description shortened to 25 characters).

Report Period: 1/1/22 to 12/31/22

State: Utah

Fire Department: 03017 - Tremonton FD

Fire Incident Type	# of Fires	% of Fires	Group Fires	% of Group
Structure Fires (110 - 123)	9	21.43%	2,019	30.56%
Vehicle Fires (130 - 138)	7	16.67%	1,070	16.19%
Outside Fires (140 - 173)	22	52.38%	3,139	47.51%
All Other Fires (100)	4	9.52%	379	5.74%
Total Fires	42	100.00%	6,607	100.00%





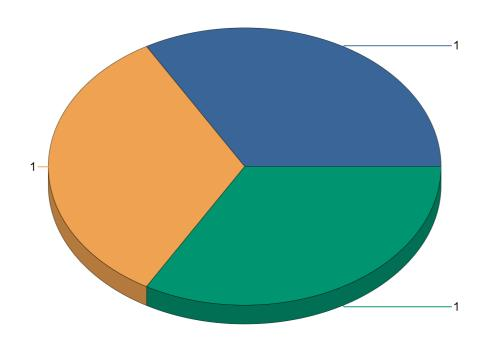
^{*} Legend shows Incident Type followed by Description (description shortened to 25 characters).

Report Period: 1/1/22 to 12/31/22

State: Utah

Fire Department: 03018 - Willard FD

Fire Incident Type	# of Fires	% of Fires	Group Fires	% of Group
Structure Fires (110 - 123)	1	33.33%	2,019	30.56%
Vehicle Fires (130 - 138)	1	33.33%	1,070	16.19%
Outside Fires (140 - 173)	0	0.00%	3,139	47.51%
All Other Fires (100)	1	33.33%	379	5.74%
Total Fires	3	100.00%	6,607	100.00%



Number of Incidents

■ 10 - Fire, other ■ 11 - Structure Fire ■ 13 - Mobile property (vehicle) fire

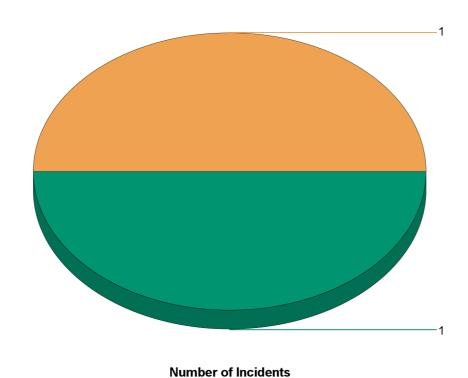
^{*} Legend shows Incident Type followed by Description (description shortened to 25 characters).

Report Period: 1/1/22 to 12/31/22

State: Utah

Fire Department: 03020 - Thatcher/Penrose FD

Fire Incident Type	# of Fires	% of Fires	Group Fires	% of Group
Structure Fires (110 - 123)	1	50.00%	2,019	30.56%
Vehicle Fires (130 - 138)	1	50.00%	1,070	16.19%
Outside Fires (140 - 173)	0	0.00%	3,139	47.51%
All Other Fires (100)	0	0.00%	379	5.74%
Total Fires	2	100.00%	6,607	100.00%



^{■ 11 -} Structure Fire ■ 13 - Mobile property (vehicle) fire

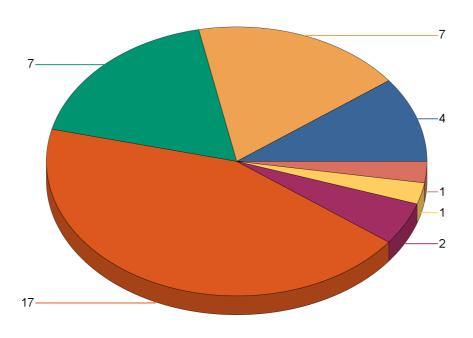
^{*} Legend shows Incident Type followed by Description (description shortened to 25 characters).

Report Period: 1/1/22 to 12/31/22

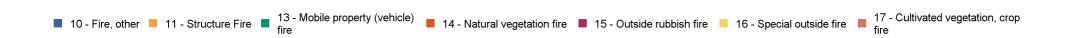
State: Utah

Fire Department: 05002 - Cache County FD

Fire Incident Type	# of Fires	% of Fires	Group Fires	% of Group
Structure Fires (110 - 123)	7	17.95%	2,019	30.56%
Vehicle Fires (130 - 138)	7	17.95%	1,070	16.19%
Outside Fires (140 - 173)	21	53.85%	3,139	47.51%
All Other Fires (100)	4	10.26%	379	5.74%
Total Fires	39	100.00%	6,607	100.00%



Number of Incidents



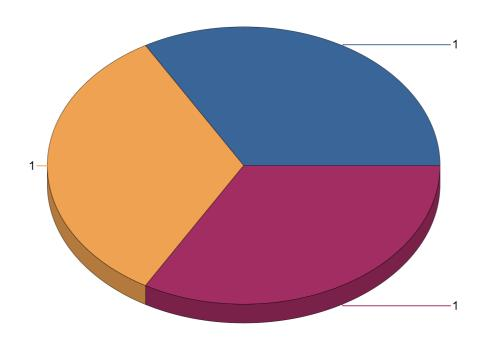
^{*} Legend shows Incident Type followed by Description (description shortened to 25 characters).

Report Period: 1/1/22 to 12/31/22

State: Utah

Fire Department: 05003 - Clarkston FD

Fire Incident Type	# of Fires	% of Fires	Group Fires	% of Group
Structure Fires (110 - 123)	1	33.33%	2,019	30.56%
Vehicle Fires (130 - 138)	0	0.00%	1,070	16.19%
Outside Fires (140 - 173)	1	33.33%	3,139	47.51%
All Other Fires (100)	1	33.33%	379	5.74%
Total Fires	3	100.00%	6,607	100.00%



Number of Incidents

■ 10 - Fire, other ■ 11 - Structure Fire ■ 15 - Outside rubbish fire

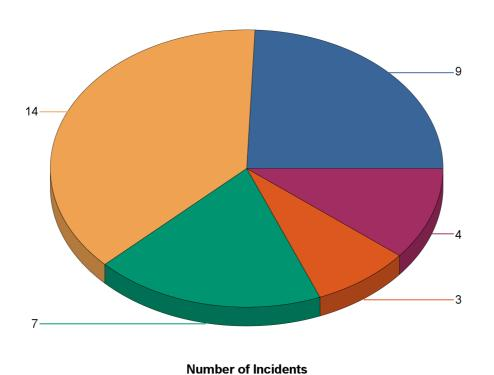
^{*} Legend shows Incident Type followed by Description (description shortened to 25 characters).

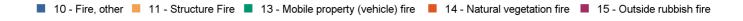
Report Period: 1/1/22 to 12/31/22

State: Utah

Fire Department: 05008 - Logan FD

Fire Incident Type	# of Fires	% of Fires	Group Fires	% of Group
Structure Fires (110 - 123)	14	37.84%	2,019	30.56%
Vehicle Fires (130 - 138)	7	18.92%	1,070	16.19%
Outside Fires (140 - 173)	7	18.92%	3,139	47.51%
All Other Fires (100)	9	24.32%	379	5.74%
Total Fires	37	100.00%	6,607	100.00%





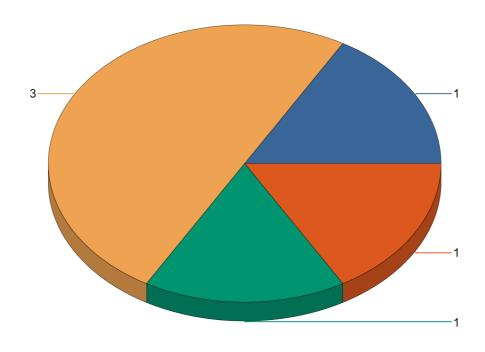
^{*} Legend shows Incident Type followed by Description (description shortened to 25 characters).

Report Period: 1/1/22 to 12/31/22

State: Utah

Fire Department: 05011 - Newton FD

Fire Incident Type	# of Fires	% of Fires	Group Fires	% of Group
Structure Fires (110 - 123)	3	50.00%	2,019	30.56%
Vehicle Fires (130 - 138)	1	16.67%	1,070	16.19%
Outside Fires (140 - 173)	1	16.67%	3,139	47.51%
All Other Fires (100)	1	16.67%	379	5.74%
Total Fires	6	100.00%	6,607	100.00%



^{■ 10 -} Fire, other ■ 11 - Structure Fire ■ 13 - Mobile property (vehicle) fire ■ 14 - Natural vegetation fire

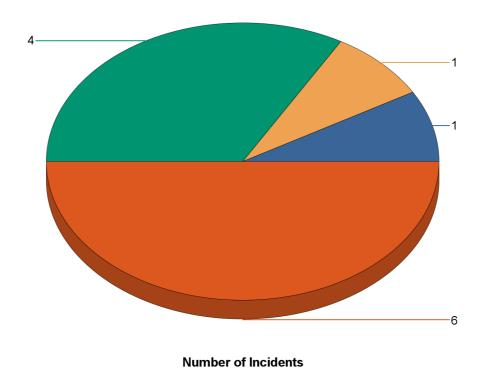
^{*} Legend shows Incident Type followed by Description (description shortened to 25 characters).

Report Period: 1/1/22 to 12/31/22

State: Utah

Fire Department: 07003 - Helper FD

Fire Incident Type	# of Fires	% of Fires	Group Fires	% of Group
Structure Fires (110 - 123)	1	8.33%	2,019	30.56%
Vehicle Fires (130 - 138)	4	33.33%	1,070	16.19%
Outside Fires (140 - 173)	6	50.00%	3,139	47.51%
All Other Fires (100)	1	8.33%	379	5.74%
Total Fires	12	100.00%	6,607	100.00%



^{■ 10 -} Fire, other ■ 11 - Structure Fire ■ 13 - Mobile property (vehicle) fire ■ 14 - Natural vegetation fire

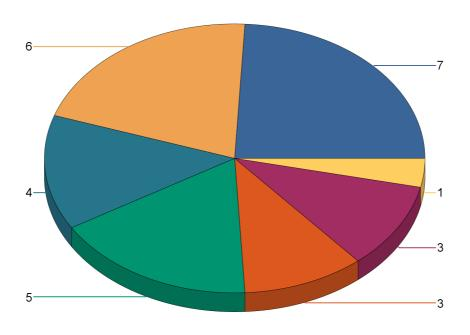
^{*} Legend shows Incident Type followed by Description (description shortened to 25 characters).

Report Period: 1/1/22 to 12/31/22

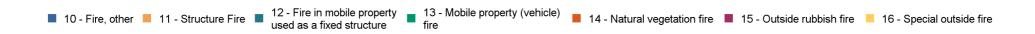
State: Utah

Fire Department: 07005 - Price FD

Fire Incident Type	# of Fires	% of Fires	Group Fires	% of Group
Structure Fires (110 - 123)	10	34.48%	2,019	30.56%
Vehicle Fires (130 - 138)	5	17.24%	1,070	16.19%
Outside Fires (140 - 173)	7	24.14%	3,139	47.51%
All Other Fires (100)	7	24.14%	379	5.74%
Total Fires	29	100.00%	6,607	100.00%



Number of Incidents



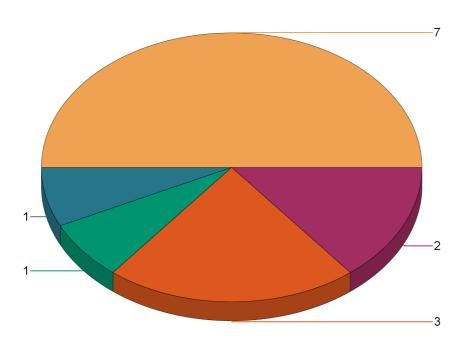
^{*} Legend shows Incident Type followed by Description (description shortened to 25 characters).

Report Period: 1/1/22 to 12/31/22

State: Utah

Fire Department: 07008 - Wellington FD

Fire Incident Type	# of Fires	% of Fires	Group Fires	% of Group
Structure Fires (110 - 123)	8	57.14%	2,019	30.56%
Vehicle Fires (130 - 138)	1	7.14%	1,070	16.19%
Outside Fires (140 - 173)	5	35.71%	3,139	47.51%
All Other Fires (100)	0	0.00%	379	5.74%
Total Fires	14	100.00%	6,607	100.00%





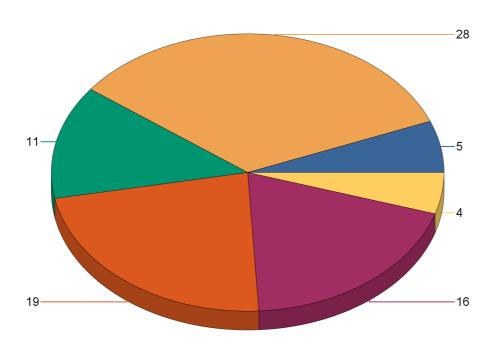
^{*} Legend shows Incident Type followed by Description (description shortened to 25 characters).

Report Period: 1/1/22 to 12/31/22

State: Utah

Fire Department: 11003 - North Davis FD

Fire Incident Type	# of Fires	% of Fires	Group Fires	% of Group
Structure Fires (110 - 123)	28	33.73%	2,019	30.56%
Vehicle Fires (130 - 138)	11	13.25%	1,070	16.19%
Outside Fires (140 - 173)	39	46.99%	3,139	47.51%
All Other Fires (100)	5	6.02%	379	5.74%
Total Fires	83	100.00%	6,607	100.00%



Number of Incidents



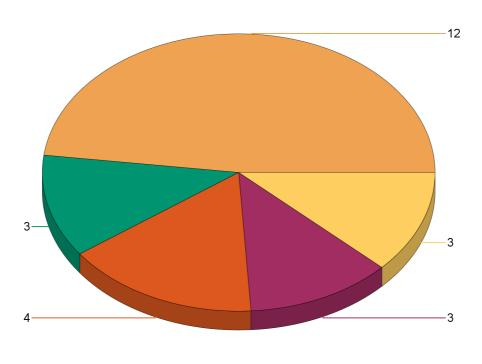
^{*} Legend shows Incident Type followed by Description (description shortened to 25 characters).

Report Period: 1/1/22 to 12/31/22

State: Utah

Fire Department: 11004 - Clinton FD

Fire Incident Type	# of Fires	% of Fires	Group Fires	% of Group
Structure Fires (110 - 123)	12	48.00%	2,019	30.56%
Vehicle Fires (130 - 138)	3	12.00%	1,070	16.19%
Outside Fires (140 - 173)	10	40.00%	3,139	47.51%
All Other Fires (100)	0	0.00%	379	5.74%
Total Fires	25	100.00%	6,607	100.00%



Number of Incidents



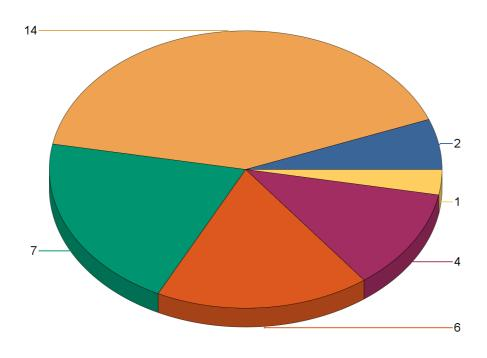
^{*} Legend shows Incident Type followed by Description (description shortened to 25 characters).

Report Period: 1/1/22 to 12/31/22

State: Utah

Fire Department: 11006 - Farmington FD

Fire Incident Type	# of Fires	% of Fires	Group Fires	% of Group
Structure Fires (110 - 123)	14	41.18%	2,019	30.56%
Vehicle Fires (130 - 138)	7	20.59%	1,070	16.19%
Outside Fires (140 - 173)	11	32.35%	3,139	47.51%
All Other Fires (100)	2	5.88%	379	5.74%
Total Fires	34	100.00%	6,607	100.00%





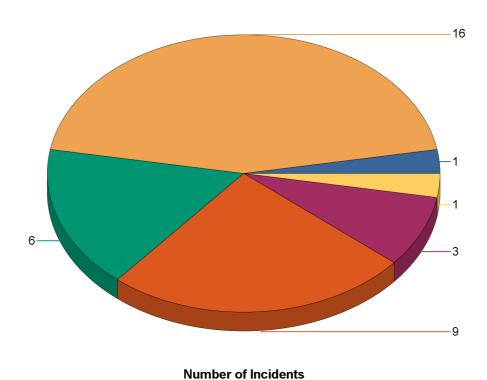
^{*} Legend shows Incident Type followed by Description (description shortened to 25 characters).

Report Period: 1/1/22 to 12/31/22

State: Utah

Fire Department: 11009 - Kaysville FD

Fire Incident Type	# of Fires	% of Fires	Group Fires	% of Group
Structure Fires (110 - 123)	16	44.44%	2,019	30.56%
Vehicle Fires (130 - 138)	6	16.67%	1,070	16.19%
Outside Fires (140 - 173)	13	36.11%	3,139	47.51%
All Other Fires (100)	1	2.78%	379	5.74%
Total Fires	36	100.00%	6,607	100.00%



■ 10 - Fire, other ■ 11 - Structure Fire ■ 13 - Mobile property (vehicle) fire ■ 14 - Natural vegetation fire ■ 15 - Outside rubbish fire ■ 16 - Special outside fire

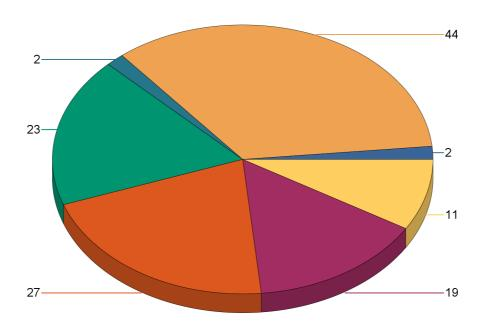
^{*} Legend shows Incident Type followed by Description (description shortened to 25 characters).

Report Period: 1/1/22 to 12/31/22

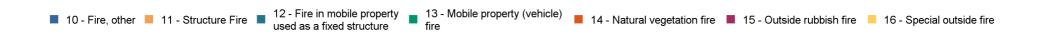
State: Utah

Fire Department: 11010 - Layton FD

Fire Incident Type	# of Fires	% of Fires	Group Fires	% of Group
Structure Fires (110 - 123)	46	35.94%	2,019	30.56%
Vehicle Fires (130 - 138)	23	17.97%	1,070	16.19%
Outside Fires (140 - 173)	57	44.53%	3,139	47.51%
All Other Fires (100)	2	1.56%	379	5.74%
Total Fires	128	100.00%	6,607	100.00%



Number of Incidents



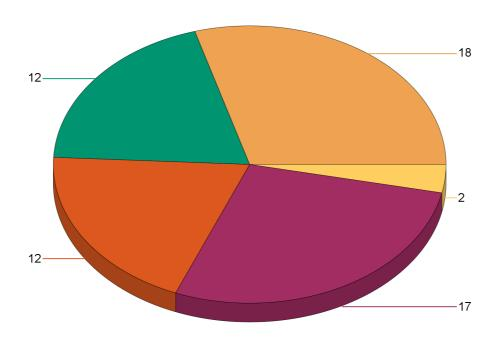
^{*} Legend shows Incident Type followed by Description (description shortened to 25 characters).

Report Period: 1/1/22 to 12/31/22

State: Utah

Fire Department: 11015 - Syracuse FD

Fire Incident Type	# of Fires	% of Fires	Group Fires	% of Group
Structure Fires (110 - 123)	18	29.51%	2,019	30.56%
Vehicle Fires (130 - 138)	12	19.67%	1,070	16.19%
Outside Fires (140 - 173)	31	50.82%	3,139	47.51%
All Other Fires (100)	0	0.00%	379	5.74%
Total Fires	61	100.00%	6,607	100.00%





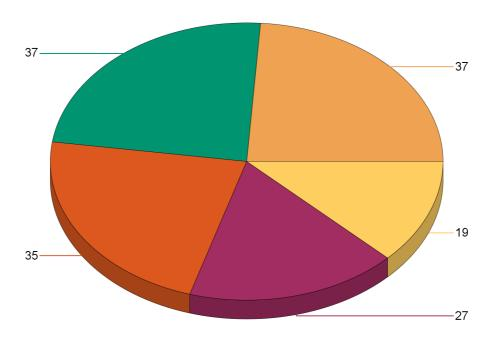
^{*} Legend shows Incident Type followed by Description (description shortened to 25 characters).

Report Period: 1/1/22 to 12/31/22

State: Utah

Fire Department: 11020 - South Davis Metro

Fire Incident Type	# of Fires	% of Fires	Group Fires	% of Group
Structure Fires (110 - 123)	37	23.87%	2,019	30.56%
Vehicle Fires (130 - 138)	37	23.87%	1,070	16.19%
Outside Fires (140 - 173)	81	52.26%	3,139	47.51%
All Other Fires (100)	0	0.00%	379	5.74%
Total Fires	155	100.00%	6,607	100.00%





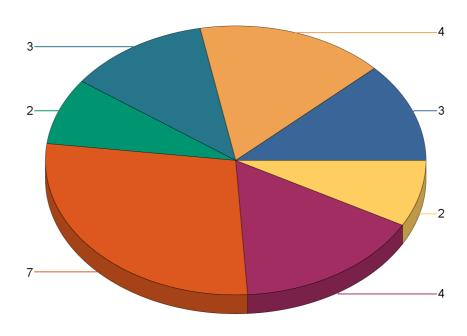
^{*} Legend shows Incident Type followed by Description (description shortened to 25 characters).

Report Period: 1/1/22 to 12/31/22

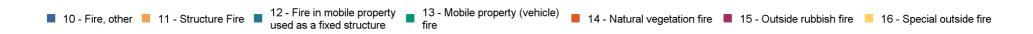
State: Utah

Fire Department: 13002 - Duchesne FD

Fire Incident Type	# of Fires	% of Fires	Group Fires	% of Group
Structure Fires (110 - 123)	7	28.00%	2,019	30.56%
Vehicle Fires (130 - 138)	2	8.00%	1,070	16.19%
Outside Fires (140 - 173)	13	52.00%	3,139	47.51%
All Other Fires (100)	3	12.00%	379	5.74%
Total Fires	25	100.00%	6,607	100.00%



Number of Incidents



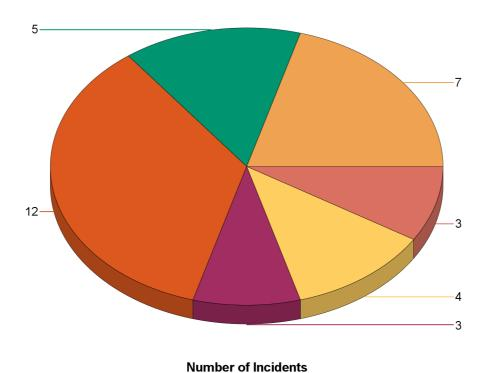
^{*} Legend shows Incident Type followed by Description (description shortened to 25 characters).

Report Period: 1/1/22 to 12/31/22

State: Utah

Fire Department: 13005 - Roosevelt City Fire Department

Fire Incident Type	# of Fires	% of Fires	Group Fires	% of Group
Structure Fires (110 - 123)	7	20.59%	2,019	30.56%
Vehicle Fires (130 - 138)	5	14.71%	1,070	16.19%
Outside Fires (140 - 173)	22	64.71%	3,139	47.51%
All Other Fires (100)	0	0.00%	379	5.74%
Total Fires	34	100.00%	6,607	100.00%



■ 11 - Structure Fire ■ 13 - Mobile property (vehicle) fire ■ 14 - Natural vegetation fire ■ 15 - Outside rubbish fire ■ 16 - Special outside fire ■ 17 - Cultivated vegetation, crop fire

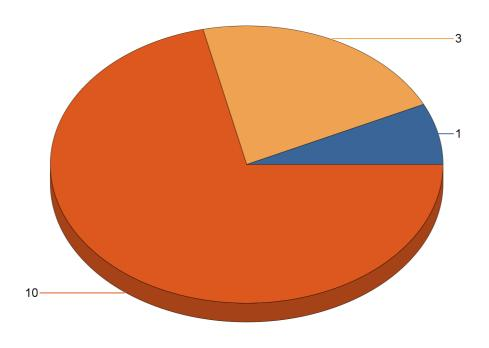
^{*} Legend shows Incident Type followed by Description (description shortened to 25 characters).

Report Period: 1/1/22 to 12/31/22

State: Utah

Fire Department: 13009 - Fruitland Vol Fire Dept

Fire Incident Type	# of Fires	% of Fires	Group Fires	% of Group
Structure Fires (110 - 123)	3	21.43%	2,019	30.56%
Vehicle Fires (130 - 138)	0	0.00%	1,070	16.19%
Outside Fires (140 - 173)	10	71.43%	3,139	47.51%
All Other Fires (100)	1	7.14%	379	5.74%
Total Fires	14	100.00%	6,607	100.00%



Number of Incidents

■ 10 - Fire, other ■ 11 - Structure Fire ■ 14 - Natural vegetation fire

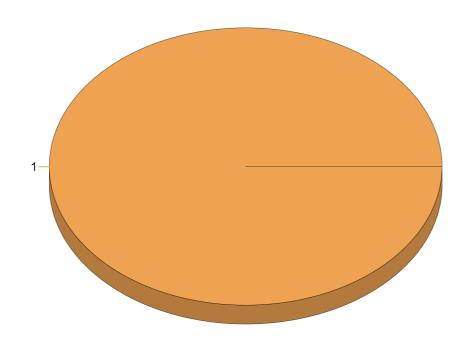
^{*} Legend shows Incident Type followed by Description (description shortened to 25 characters).

Report Period: 1/1/22 to 12/31/22

State: Utah

Fire Department: 15001 - Castle Dale FD

Fire Incident Type	# of Fires	% of Fires	Group Fires	% of Group
Structure Fires (110 - 123)	1	100.00%	2,019	30.56%
Vehicle Fires (130 - 138)	0	0.00%	1,070	16.19%
Outside Fires (140 - 173)	0	0.00%	3,139	47.51%
All Other Fires (100)	0	0.00%	379	5.74%
Total Fires	1	100.00%	6,607	100.00%



Number of Incidents

11 - Structure Fire

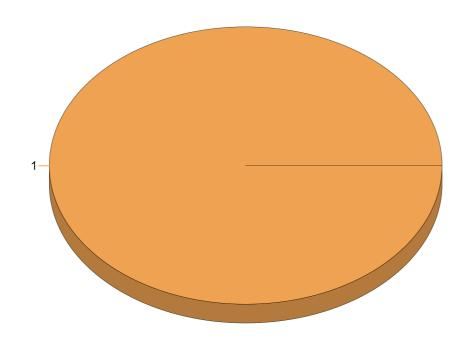
^{*} Legend shows Incident Type followed by Description (description shortened to 25 characters).

Report Period: 1/1/22 to 12/31/22

State: Utah

Fire Department: 15002 - Cleveland FD

Fire Incident Type	# of Fires	% of Fires	Group Fires	% of Group
Structure Fires (110 - 123)	1	100.00%	2,019	30.56%
Vehicle Fires (130 - 138)	0	0.00%	1,070	16.19%
Outside Fires (140 - 173)	0	0.00%	3,139	47.51%
All Other Fires (100)	0	0.00%	379	5.74%
Total Fires	1	100.00%	6,607	100.00%



Number of Incidents

11 - Structure Fire

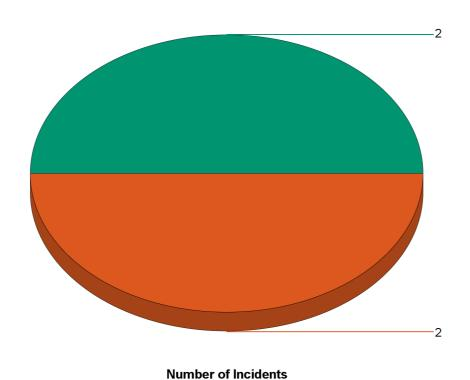
^{*} Legend shows Incident Type followed by Description (description shortened to 25 characters).

Report Period: 1/1/22 to 12/31/22

State: Utah

Fire Department: 15003 - Elmo FD

Fire Incident Type	# of Fires	% of Fires	Group Fires	% of Group
Structure Fires (110 - 123)	0	0.00%	2,019	30.56%
Vehicle Fires (130 - 138)	2	50.00%	1,070	16.19%
Outside Fires (140 - 173)	2	50.00%	3,139	47.51%
All Other Fires (100)	0	0.00%	379	5.74%
Total Fires	4	100.00%	6,607	100.00%



^{■ 13 -} Mobile property (vehicle) fire ■ 14 - Natural vegetation fire

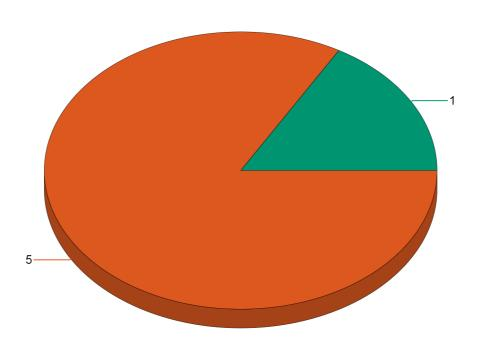
^{*} Legend shows Incident Type followed by Description (description shortened to 25 characters).

Report Period: 1/1/22 to 12/31/22

State: Utah

Fire Department: 15004 - Emery City FD

Fire Incident Type	# of Fires	% of Fires	Group Fires	% of Group
Structure Fires (110 - 123)	0	0.00%	2,019	30.56%
Vehicle Fires (130 - 138)	1	16.67%	1,070	16.19%
Outside Fires (140 - 173)	5	83.33%	3,139	47.51%
All Other Fires (100)	0	0.00%	379	5.74%
Total Fires	6	100.00%	6,607	100.00%



Number of Incidents

■ 13 - Mobile property (vehicle) fire ■ 14 - Natural vegetation fire

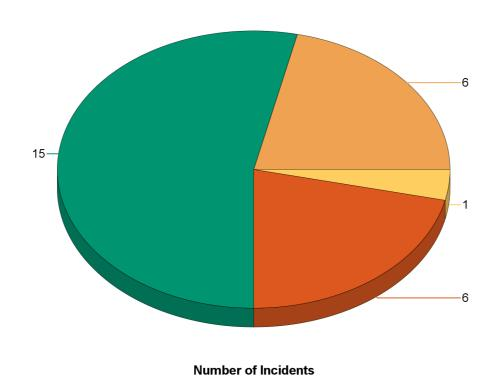
^{*} Legend shows Incident Type followed by Description (description shortened to 25 characters).

Report Period: 1/1/22 to 12/31/22

State: Utah

Fire Department: 15007 - Green River FD

Fire Incident Type	# of Fires	% of Fires	Group Fires	% of Group
Structure Fires (110 - 123)	6	21.43%	2,019	30.56%
Vehicle Fires (130 - 138)	15	53.57%	1,070	16.19%
Outside Fires (140 - 173)	7	25.00%	3,139	47.51%
All Other Fires (100)	0	0.00%	379	5.74%
Total Fires	28	100.00%	6,607	100.00%



^{■ 11 -} Structure Fire ■ 13 - Mobile property (vehicle) fire ■ 14 - Natural vegetation fire ■ 16 - Special outside fire

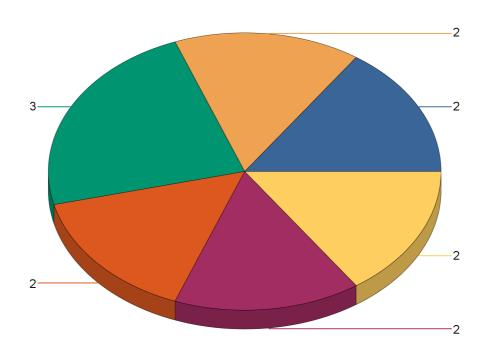
^{*} Legend shows Incident Type followed by Description (description shortened to 25 characters).

Report Period: 1/1/22 to 12/31/22

State: Utah

Fire Department: 15008 - Huntington FD

Fire Incident Type	# of Fires	% of Fires	Group Fires	% of Group
Structure Fires (110 - 123)	2	15.38%	2,019	30.56%
Vehicle Fires (130 - 138)	3	23.08%	1,070	16.19%
Outside Fires (140 - 173)	6	46.15%	3,139	47.51%
All Other Fires (100)	2	15.38%	379	5.74%
Total Fires	13	100.00%	6,607	100.00%





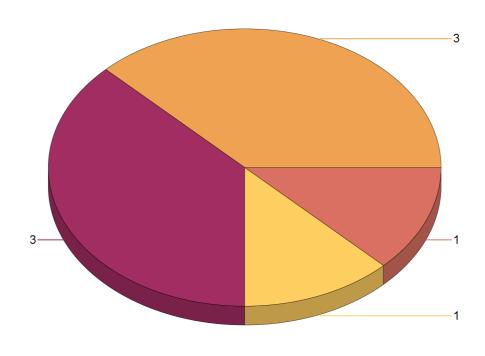
^{*} Legend shows Incident Type followed by Description (description shortened to 25 characters).

Report Period: 1/1/22 to 12/31/22

State: Utah

Fire Department: 17009 - Panguitch FD

Fire Incident Type	# of Fires	% of Fires	Group Fires	% of Group
Structure Fires (110 - 123)	3	37.50%	2,019	30.56%
Vehicle Fires (130 - 138)	0	0.00%	1,070	16.19%
Outside Fires (140 - 173)	5	62.50%	3,139	47.51%
All Other Fires (100)	0	0.00%	379	5.74%
Total Fires	8	100.00%	6,607	100.00%



^{■ 11 -} Structure Fire ■ 15 - Outside rubbish fire ■ 16 - Special outside fire ■ 17 - Cultivated vegetation, crop fire

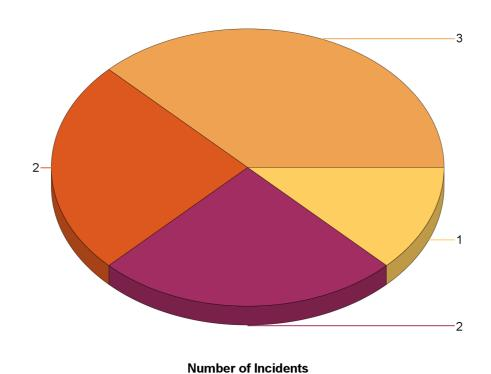
^{*} Legend shows Incident Type followed by Description (description shortened to 25 characters).

Report Period: 1/1/22 to 12/31/22

State: Utah

Fire Department: 17010 - Tropic FD

Fire Incident Type	# of Fires	% of Fires	Group Fires	% of Group
Structure Fires (110 - 123)	3	37.50%	2,019	30.56%
Vehicle Fires (130 - 138)	0	0.00%	1,070	16.19%
Outside Fires (140 - 173)	5	62.50%	3,139	47.51%
All Other Fires (100)	0	0.00%	379	5.74%
Total Fires	8	100.00%	6,607	100.00%



^{■ 11 -} Structure Fire ■ 14 - Natural vegetation fire ■ 15 - Outside rubbish fire ■ 16 - Special outside fire

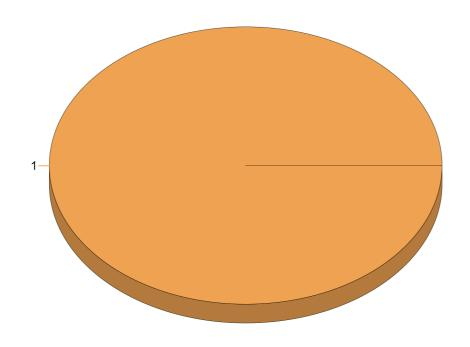
^{*} Legend shows Incident Type followed by Description (description shortened to 25 characters).

Report Period: 1/1/22 to 12/31/22

State: Utah

Fire Department: 17012 - Panguitch Lake FD

Fire Incident Type	# of Fires	% of Fires	Group Fires	% of Group
Structure Fires (110 - 123)	1	100.00%	2,019	30.56%
Vehicle Fires (130 - 138)	0	0.00%	1,070	16.19%
Outside Fires (140 - 173)	0	0.00%	3,139	47.51%
All Other Fires (100)	0	0.00%	379	5.74%
Total Fires	1	100.00%	6,607	100.00%



Number of Incidents

11 - Structure Fire

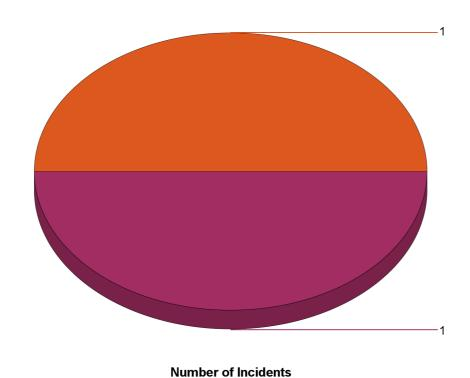
^{*} Legend shows Incident Type followed by Description (description shortened to 25 characters).

Report Period: 1/1/22 to 12/31/22

State: Utah

Fire Department: 17013 - Mammoth Creek FD

Fire Incident Type	# of Fires	% of Fires	Group Fires	% of Group
Structure Fires (110 - 123)	0	0.00%	2,019	30.56%
Vehicle Fires (130 - 138)	0	0.00%	1,070	16.19%
Outside Fires (140 - 173)	2	100.00%	3,139	47.51%
All Other Fires (100)	0	0.00%	379	5.74%
Total Fires	2	100.00%	6,607	100.00%



^{■ 14 -} Natural vegetation fire ■ 15 - Outside rubbish fire

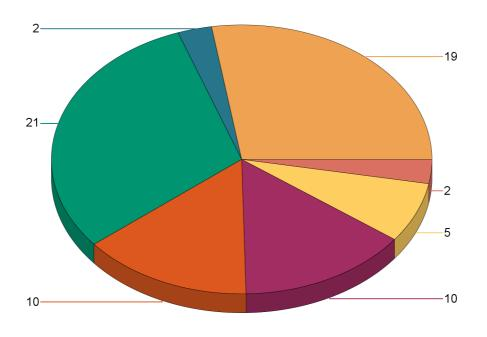
^{*} Legend shows Incident Type followed by Description (description shortened to 25 characters).

Report Period: 1/1/22 to 12/31/22

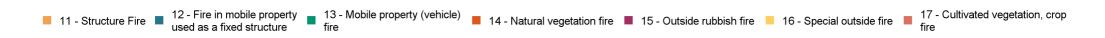
State: Utah

Fire Department: 19002 - Moab Valley FD

Fire Incident Type	# of Fires	% of Fires	Group Fires	% of Group
Structure Fires (110 - 123)	21	30.43%	2,019	30.56%
Vehicle Fires (130 - 138)	21	30.43%	1,070	16.19%
Outside Fires (140 - 173)	27	39.13%	3,139	47.51%
All Other Fires (100)	0	0.00%	379	5.74%
Total Fires	69	100.00%	6,607	100.00%



Number of Incidents



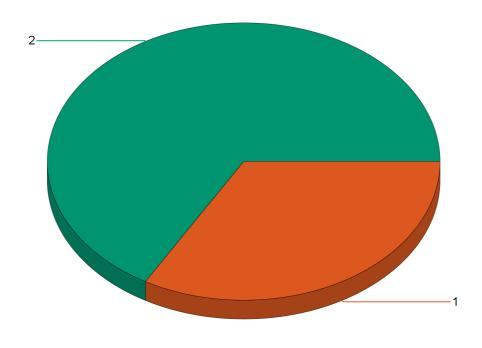
^{*} Legend shows Incident Type followed by Description (description shortened to 25 characters).

Report Period: 1/1/22 to 12/31/22

State: Utah

Fire Department: 19004 - Thompson Springs FD

Fire Incident Type	# of Fires	% of Fires	Group Fires	% of Group
Structure Fires (110 - 123)	0	0.00%	2,019	30.56%
Vehicle Fires (130 - 138)	2	66.67%	1,070	16.19%
Outside Fires (140 - 173)	1	33.33%	3,139	47.51%
All Other Fires (100)	0	0.00%	379	5.74%
Total Fires	3	100.00%	6,607	100.00%



Number of Incidents

■ 13 - Mobile property (vehicle) fire ■ 14 - Natural vegetation fire

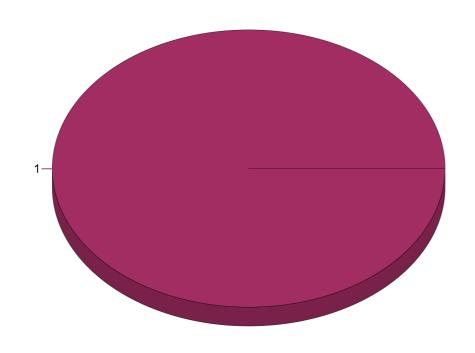
^{*} Legend shows Incident Type followed by Description (description shortened to 25 characters).

Report Period: 1/1/22 to 12/31/22

State: Utah

Fire Department: 21001 - Brianhead FD

Fire Incident Type	# of Fires	% of Fires	Group Fires	% of Group
Structure Fires (110 - 123)	0	0.00%	2,019	30.56%
Vehicle Fires (130 - 138)	0	0.00%	1,070	16.19%
Outside Fires (140 - 173)	1	100.00%	3,139	47.51%
All Other Fires (100)	0	0.00%	379	5.74%
Total Fires	1	100.00%	6,607	100.00%



Number of Incidents

■ 15 - Outside rubbish fire

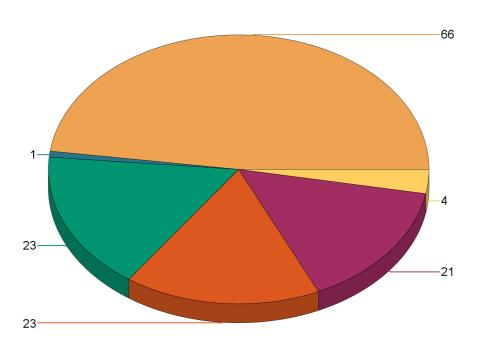
^{*} Legend shows Incident Type followed by Description (description shortened to 25 characters).

Report Period: 1/1/22 to 12/31/22

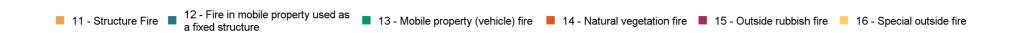
State: Utah

Fire Department: 21002 - Cedar City FD

Fire Incident Type	# of Fires	% of Fires	Group Fires	% of Group
Structure Fires (110 - 123)	67	48.55%	2,019	30.56%
Vehicle Fires (130 - 138)	23	16.67%	1,070	16.19%
Outside Fires (140 - 173)	48	34.78%	3,139	47.51%
All Other Fires (100)	0	0.00%	379	5.74%
Total Fires	138	100.00%	6,607	100.00%



Number of Incidents



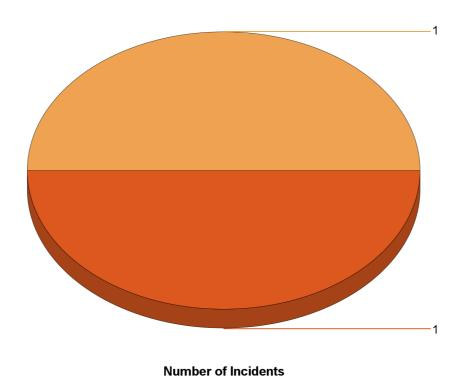
^{*} Legend shows Incident Type followed by Description (description shortened to 25 characters).

Report Period: 1/1/22 to 12/31/22

State: Utah

Fire Department: 21004 - Kanarraville FD

Fire Incident Type	# of Fires	% of Fires	Group Fires	% of Group
Structure Fires (110 - 123)	1	50.00%	2,019	30.56%
Vehicle Fires (130 - 138)	0	0.00%	1,070	16.19%
Outside Fires (140 - 173)	1	50.00%	3,139	47.51%
All Other Fires (100)	0	0.00%	379	5.74%
Total Fires	2	100.00%	6,607	100.00%



^{■ 11 -} Structure Fire ■ 14 - Natural vegetation fire

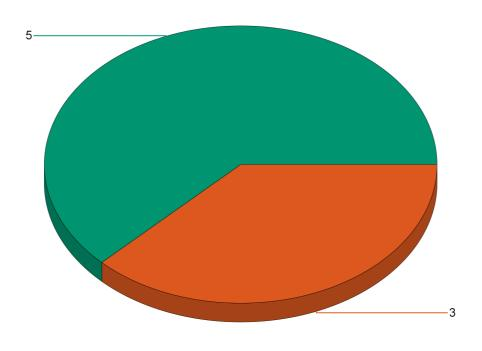
^{*} Legend shows Incident Type followed by Description (description shortened to 25 characters).

Report Period: 1/1/22 to 12/31/22

State: Utah

Fire Department: 21005 - Paragonah FD

Fire Incident Type	# of Fires	% of Fires	Group Fires	% of Group
Structure Fires (110 - 123)	0	0.00%	2,019	30.56%
Vehicle Fires (130 - 138)	5	62.50%	1,070	16.19%
Outside Fires (140 - 173)	3	37.50%	3,139	47.51%
All Other Fires (100)	0	0.00%	379	5.74%
Total Fires	8	100.00%	6,607	100.00%



Number of Incidents

^{■ 13 -} Mobile property (vehicle) fire ■ 14 - Natural vegetation fire

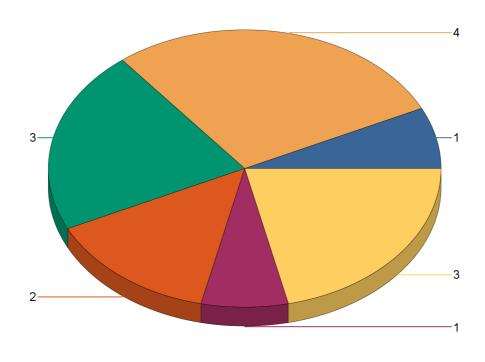
^{*} Legend shows Incident Type followed by Description (description shortened to 25 characters).

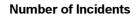
Report Period: 1/1/22 to 12/31/22

State: Utah

Fire Department: 21006 - Parowan FD

Fire Incident Type	# of Fires	% of Fires	Group Fires	% of Group
Structure Fires (110 - 123)	4	28.57%	2,019	30.56%
Vehicle Fires (130 - 138)	3	21.43%	1,070	16.19%
Outside Fires (140 - 173)	6	42.86%	3,139	47.51%
All Other Fires (100)	1	7.14%	379	5.74%
Total Fires	14	100.00%	6,607	100.00%







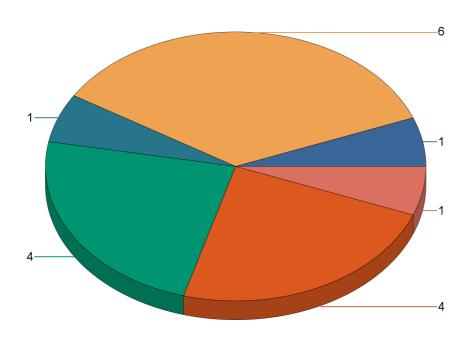
^{*} Legend shows Incident Type followed by Description (description shortened to 25 characters).

Report Period: 1/1/22 to 12/31/22

State: Utah

Fire Department: 23005 - Mona FD

Fire Incident Type	# of Fires	% of Fires	Group Fires	% of Group
Structure Fires (110 - 123)	7	41.18%	2,019	30.56%
Vehicle Fires (130 - 138)	4	23.53%	1,070	16.19%
Outside Fires (140 - 173)	5	29.41%	3,139	47.51%
All Other Fires (100)	1	5.88%	379	5.74%
Total Fires	17	100.00%	6,607	100.00%



Number of Incidents



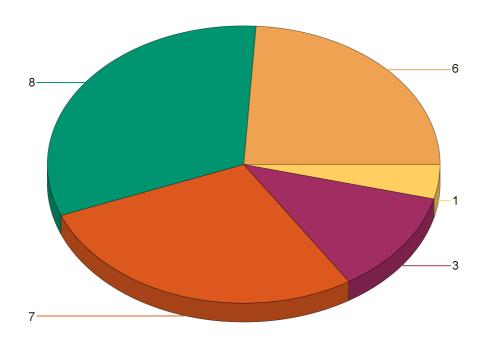
^{*} Legend shows Incident Type followed by Description (description shortened to 25 characters).

Report Period: 1/1/22 to 12/31/22

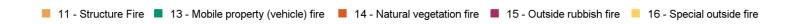
State: Utah

Fire Department: 23006 - Nephi FD

Fire Incident Type	# of Fires	% of Fires	Group Fires	% of Group
Structure Fires (110 - 123)	6	24.00%	2,019	30.56%
Vehicle Fires (130 - 138)	8	32.00%	1,070	16.19%
Outside Fires (140 - 173)	11	44.00%	3,139	47.51%
All Other Fires (100)	0	0.00%	379	5.74%
Total Fires	25	100.00%	6,607	100.00%



Number of Incidents



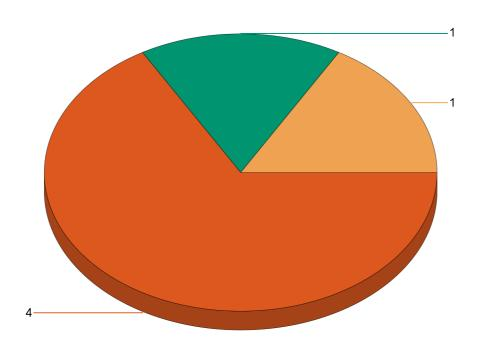
^{*} Legend shows Incident Type followed by Description (description shortened to 25 characters).

Report Period: 1/1/22 to 12/31/22

State: Utah

Fire Department: 23007 - Rocky Ridge FD

Fire Incident Type	# of Fires	% of Fires	Group Fires	% of Group
Structure Fires (110 - 123)	1	16.67%	2,019	30.56%
Vehicle Fires (130 - 138)	1	16.67%	1,070	16.19%
Outside Fires (140 - 173)	4	66.67%	3,139	47.51%
All Other Fires (100)	0	0.00%	379	5.74%
Total Fires	6	100.00%	6,607	100.00%



Number of Incidents

^{■ 11 -} Structure Fire ■ 13 - Mobile property (vehicle) fire ■ 14 - Natural vegetation fire

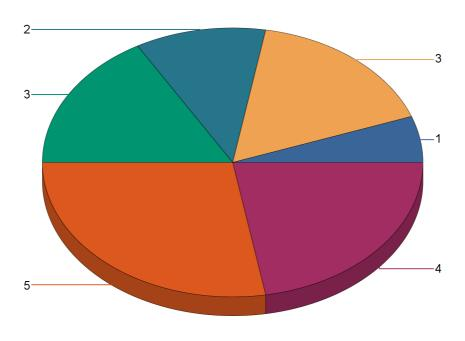
^{*} Legend shows Incident Type followed by Description (description shortened to 25 characters).

Report Period: 1/1/22 to 12/31/22

State: Utah

Fire Department: 25004 - Kanab FD

Fire Incident Type	# of Fires	% of Fires	Group Fires	% of Group
Structure Fires (110 - 123)	5	27.78%	2,019	30.56%
Vehicle Fires (130 - 138)	3	16.67%	1,070	16.19%
Outside Fires (140 - 173)	9	50.00%	3,139	47.51%
All Other Fires (100)	1	5.56%	379	5.74%
Total Fires	18	100.00%	6,607	100.00%



Number of Incidents



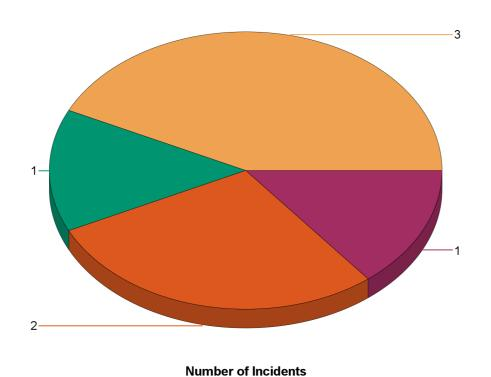
^{*} Legend shows Incident Type followed by Description (description shortened to 25 characters).

Report Period: 1/1/22 to 12/31/22

State: Utah

Fire Department: 25005 - Long Valley/Orderville FD

Fire Incident Type	# of Fires	% of Fires	Group Fires	% of Group
Structure Fires (110 - 123)	3	42.86%	2,019	30.56%
Vehicle Fires (130 - 138)	1	14.29%	1,070	16.19%
Outside Fires (140 - 173)	3	42.86%	3,139	47.51%
All Other Fires (100)	0	0.00%	379	5.74%
Total Fires	7	100.00%	6,607	100.00%



^{■ 11 -} Structure Fire ■ 13 - Mobile property (vehicle) fire ■ 14 - Natural vegetation fire ■ 15 - Outside rubbish fire

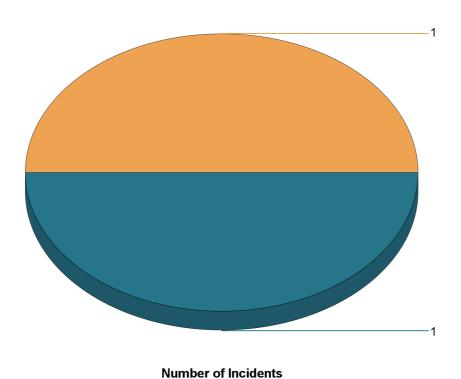
^{*} Legend shows Incident Type followed by Description (description shortened to 25 characters).

Report Period: 1/1/22 to 12/31/22

State: Utah

Fire Department: 25006 - Big Water FD

Fire Incident Type	# of Fires	% of Fires	Group Fires	% of Group
Structure Fires (110 - 123)	2	100.00%	2,019	30.56%
Vehicle Fires (130 - 138)	0	0.00%	1,070	16.19%
Outside Fires (140 - 173)	0	0.00%	3,139	47.51%
All Other Fires (100)	0	0.00%	379	5.74%
Total Fires	2	100.00%	6,607	100.00%



^{■ 11 -} Structure Fire ■ 12 - Fire in mobile property used as a fixed structure

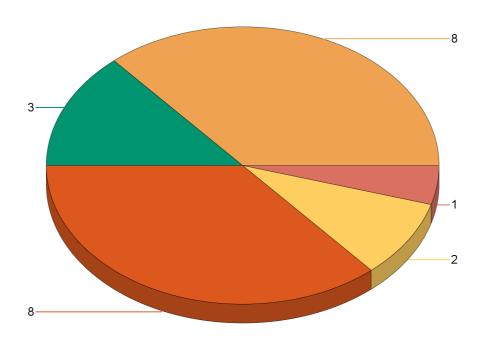
^{*} Legend shows Incident Type followed by Description (description shortened to 25 characters).

Report Period: 1/1/22 to 12/31/22

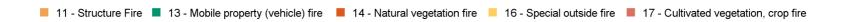
State: Utah

Fire Department: 27001 - Delta FD

Fire Incident Type	# of Fires	% of Fires	Group Fires	% of Group
Structure Fires (110 - 123)	8	36.36%	2,019	30.56%
Vehicle Fires (130 - 138)	3	13.64%	1,070	16.19%
Outside Fires (140 - 173)	11	50.00%	3,139	47.51%
All Other Fires (100)	0	0.00%	379	5.74%
Total Fires	22	100.00%	6,607	100.00%



Number of Incidents



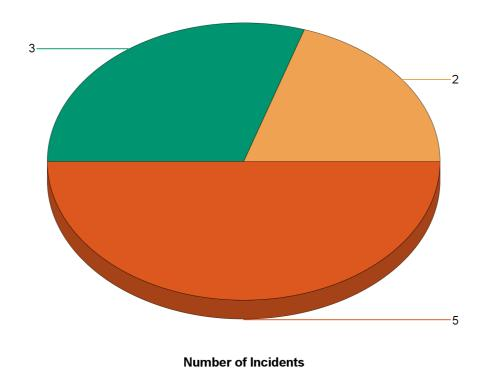
^{*} Legend shows Incident Type followed by Description (description shortened to 25 characters).

Report Period: 1/1/22 to 12/31/22

State: Utah

Fire Department: 27002 - Fillmore FD

Fire Incident Type	# of Fires	% of Fires	Group Fires	% of Group
Structure Fires (110 - 123)	2	20.00%	2,019	30.56%
Vehicle Fires (130 - 138)	3	30.00%	1,070	16.19%
Outside Fires (140 - 173)	5	50.00%	3,139	47.51%
All Other Fires (100)	0	0.00%	379	5.74%
Total Fires	10	100.00%	6,607	100.00%



^{■ 11 -} Structure Fire ■ 13 - Mobile property (vehicle) fire ■ 14 - Natural vegetation fire

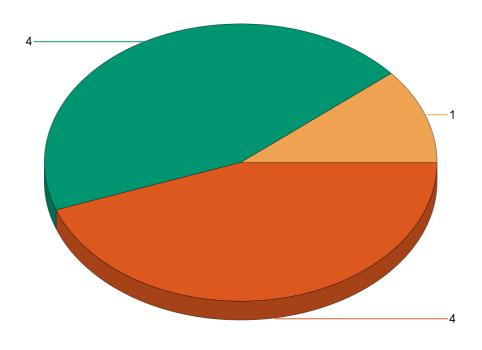
^{*} Legend shows Incident Type followed by Description (description shortened to 25 characters).

Report Period: 1/1/22 to 12/31/22

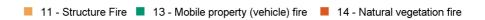
State: Utah

Fire Department: 27008 - Meadow FD

Fire Incident Type	# of Fires	% of Fires	Group Fires	% of Group
Structure Fires (110 - 123)	1	11.11%	2,019	30.56%
Vehicle Fires (130 - 138)	4	44.44%	1,070	16.19%
Outside Fires (140 - 173)	4	44.44%	3,139	47.51%
All Other Fires (100)	0	0.00%	379	5.74%
Total Fires	9	100.00%	6,607	100.00%



Number of Incidents



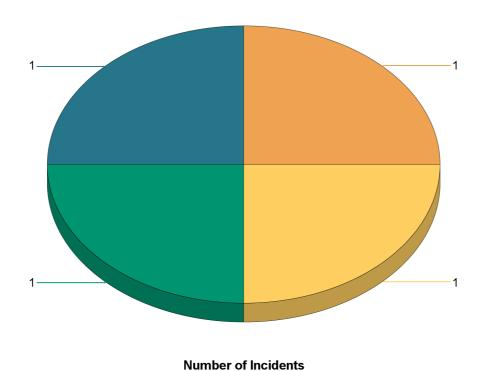
^{*} Legend shows Incident Type followed by Description (description shortened to 25 characters).

Report Period: 1/1/22 to 12/31/22

State: Utah

Fire Department: 27010 - Oak City FD

Fire Incident Type	# of Fires	% of Fires	Group Fires	% of Group
Structure Fires (110 - 123)	2	50.00%	2,019	30.56%
Vehicle Fires (130 - 138)	1	25.00%	1,070	16.19%
Outside Fires (140 - 173)	1	25.00%	3,139	47.51%
All Other Fires (100)	0	0.00%	379	5.74%
Total Fires	4	100.00%	6,607	100.00%



■ 11 - Structure Fire ■ 12 - Fire in mobile property used as a fixed structure ■ 13 - Mobile property (vehicle) fire ■ 16 - Special outside fire

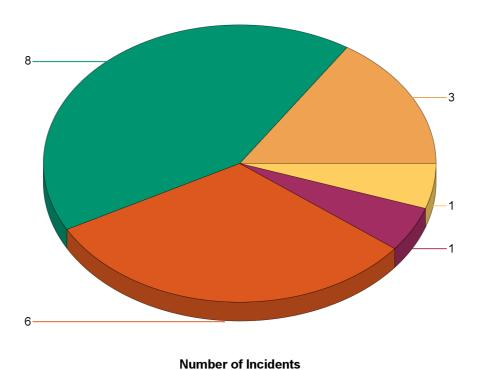
^{*} Legend shows Incident Type followed by Description (description shortened to 25 characters).

Report Period: 1/1/22 to 12/31/22

State: Utah

Fire Department: 29002 - Morgan County FD

Fire Incident Type	# of Fires	% of Fires	Group Fires	% of Group
Structure Fires (110 - 123)	3	15.79%	2,019	30.56%
Vehicle Fires (130 - 138)	8	42.11%	1,070	16.19%
Outside Fires (140 - 173)	8	42.11%	3,139	47.51%
All Other Fires (100)	0	0.00%	379	5.74%
Total Fires	19	100.00%	6,607	100.00%





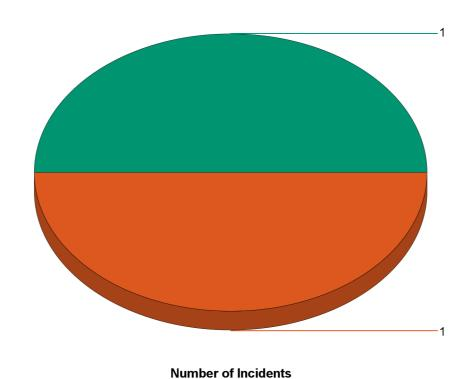
^{*} Legend shows Incident Type followed by Description (description shortened to 25 characters).

Report Period: 1/1/22 to 12/31/22

State: Utah

Fire Department: 29003 - Mountain Green FD

Fire Incident Type	# of Fires	% of Fires	Group Fires	% of Group
Structure Fires (110 - 123)	0	0.00%	2,019	30.56%
Vehicle Fires (130 - 138)	1	50.00%	1,070	16.19%
Outside Fires (140 - 173)	1	50.00%	3,139	47.51%
All Other Fires (100)	0	0.00%	379	5.74%
Total Fires	2	100.00%	6,607	100.00%



^{■ 13 -} Mobile property (vehicle) fire ■ 14 - Natural vegetation fire

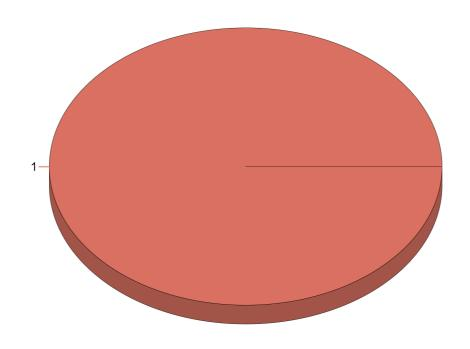
^{*} Legend shows Incident Type followed by Description (description shortened to 25 characters).

Report Period: 1/1/22 to 12/31/22

State: Utah

Fire Department: 33006 - Woodruff FD

Fire Incident Type	# of Fires	% of Fires	Group Fires	% of Group
Structure Fires (110 - 123)	0	0.00%	2,019	30.56%
Vehicle Fires (130 - 138)	0	0.00%	1,070	16.19%
Outside Fires (140 - 173)	1	100.00%	3,139	47.51%
All Other Fires (100)	0	0.00%	379	5.74%
Total Fires	1	100.00%	6,607	100.00%



Number of Incidents

■ 17 - Cultivated vegetation, crop fire

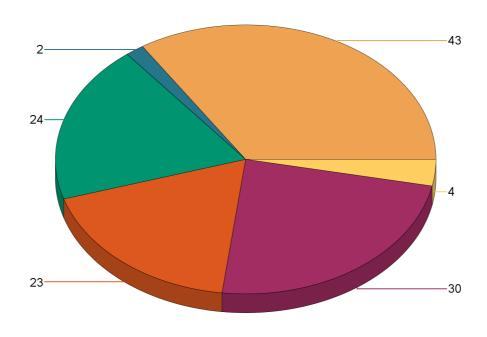
^{*} Legend shows Incident Type followed by Description (description shortened to 25 characters).

Report Period: 1/1/22 to 12/31/22


State: Utah

Fire Department: 35003 - Murray City Fire Department

Fire Incident Type	# of Fires	% of Fires	Group Fires	% of Group
Structure Fires (110 - 123)	45	35.71%	2,019	30.56%
Vehicle Fires (130 - 138)	24	19.05%	1,070	16.19%
Outside Fires (140 - 173)	57	45.24%	3,139	47.51%
All Other Fires (100)	0	0.00%	379	5.74%
Total Fires	126	100.00%	6,607	100.00%



Number of Incidents



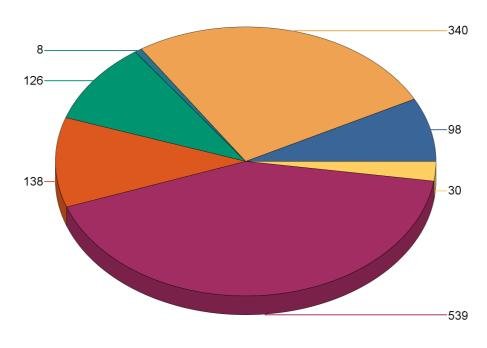
^{*} Legend shows Incident Type followed by Description (description shortened to 25 characters).

Report Period: 1/1/22 to 12/31/22

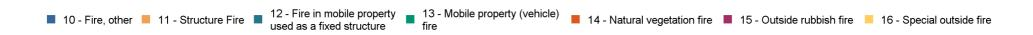
State: Utah

Fire Department: 35005 - Salt Lake City FD

Fire Incident Type	# of Fires	% of Fires	Group Fires	% of Group
Structure Fires (110 - 123)	348	27.21%	2,019	30.56%
Vehicle Fires (130 - 138)	126	9.85%	1,070	16.19%
Outside Fires (140 - 173)	707	55.28%	3,139	47.51%
All Other Fires (100)	98	7.66%	379	5.74%
Total Fires	1,279	100.00%	6,607	100.00%



Number of Incidents



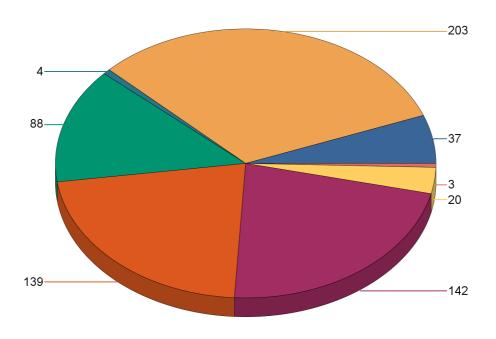
^{*} Legend shows Incident Type followed by Description (description shortened to 25 characters).

Report Period: 1/1/22 to 12/31/22

State: Utah

Fire Department: 35006 - Unified Fire Authority

Fire Incident Type	# of Fires	% of Fires	Group Fires	% of Group
Structure Fires (110 - 123)	207	32.55%	2,019	30.56%
Vehicle Fires (130 - 138)	88	13.84%	1,070	16.19%
Outside Fires (140 - 173)	304	47.80%	3,139	47.51%
All Other Fires (100)	37	5.82%	379	5.74%
Total Fires	636	100.00%	6,607	100.00%



Number of Incidents



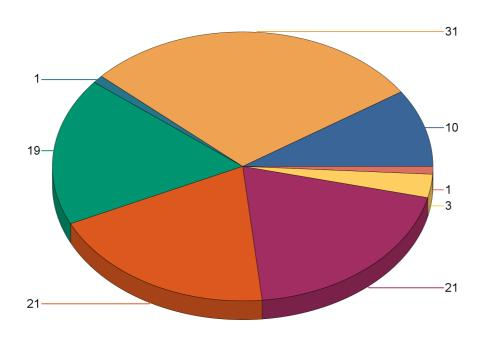
^{*} Legend shows Incident Type followed by Description (description shortened to 25 characters).

Report Period: 1/1/22 to 12/31/22

State: Utah

Fire Department: 35007 - Sandy FD

Fire Incident Type	# of Fires	% of Fires	Group Fires	% of Group
Structure Fires (110 - 123)	32	29.91%	2,019	30.56%
Vehicle Fires (130 - 138)	19	17.76%	1,070	16.19%
Outside Fires (140 - 173)	46	42.99%	3,139	47.51%
All Other Fires (100)	10	9.35%	379	5.74%
Total Fires	107	100.00%	6,607	100.00%



Number of Incidents



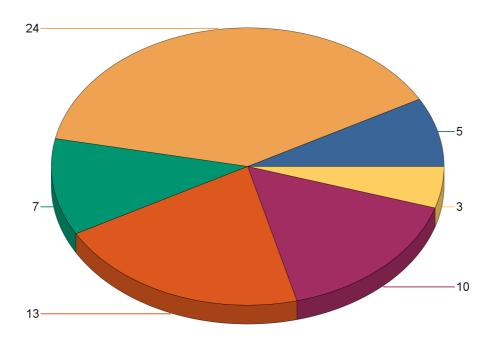
^{*} Legend shows Incident Type followed by Description (description shortened to 25 characters).

Report Period: 1/1/22 to 12/31/22

State: Utah

Fire Department: 35008 - South Jordan FD

Fire Incident Type	# of Fires	% of Fires	Group Fires	% of Group
Structure Fires (110 - 123)	24	38.71%	2,019	30.56%
Vehicle Fires (130 - 138)	7	11.29%	1,070	16.19%
Outside Fires (140 - 173)	26	41.94%	3,139	47.51%
All Other Fires (100)	5	8.06%	379	5.74%
Total Fires	62	100.00%	6,607	100.00%



Number of Incidents



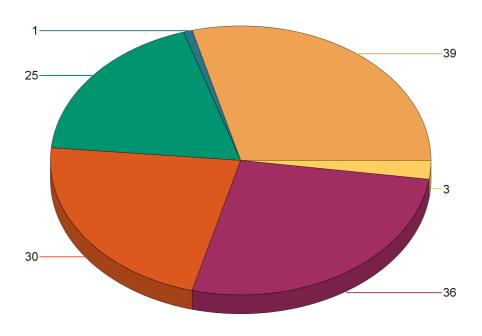
^{*} Legend shows Incident Type followed by Description (description shortened to 25 characters).

Report Period: 1/1/22 to 12/31/22


State: Utah

Fire Department: 35009 - South SLCity FD

Fire Incident Type	# of Fires	% of Fires	Group Fires	% of Group
Structure Fires (110 - 123)	40	29.85%	2,019	30.56%
Vehicle Fires (130 - 138)	25	18.66%	1,070	16.19%
Outside Fires (140 - 173)	69	51.49%	3,139	47.51%
All Other Fires (100)	0	0.00%	379	5.74%
Total Fires	134	100.00%	6,607	100.00%



Number of Incidents



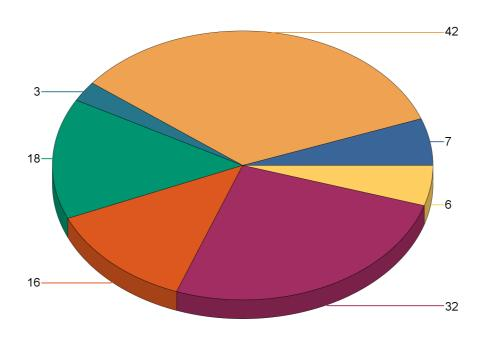
^{*} Legend shows Incident Type followed by Description (description shortened to 25 characters).

Report Period: 1/1/22 to 12/31/22


State: Utah

Fire Department: 35010 - West Jordan Station 53

Fire Incident Type	# of Fires	% of Fires	Group Fires	% of Group
Structure Fires (110 - 123)	45	36.29%	2,019	30.56%
Vehicle Fires (130 - 138)	18	14.52%	1,070	16.19%
Outside Fires (140 - 173)	54	43.55%	3,139	47.51%
All Other Fires (100)	7	5.65%	379	5.74%
Total Fires	124	100.00%	6,607	100.00%



Number of Incidents



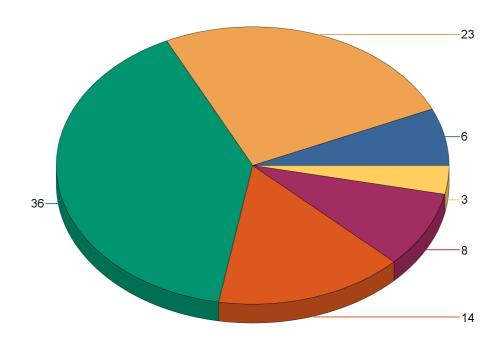
^{*} Legend shows Incident Type followed by Description (description shortened to 25 characters).

Report Period: 1/1/22 to 12/31/22

State: Utah

Fire Department: 35011 - Draper FD

Fire Incident Type	# of Fires	% of Fires	Group Fires	% of Group
Structure Fires (110 - 123)	23	25.56%	2,019	30.56%
Vehicle Fires (130 - 138)	36	40.00%	1,070	16.19%
Outside Fires (140 - 173)	25	27.78%	3,139	47.51%
All Other Fires (100)	6	6.67%	379	5.74%
Total Fires	90	100.00%	6,607	100.00%





Number of Incidents

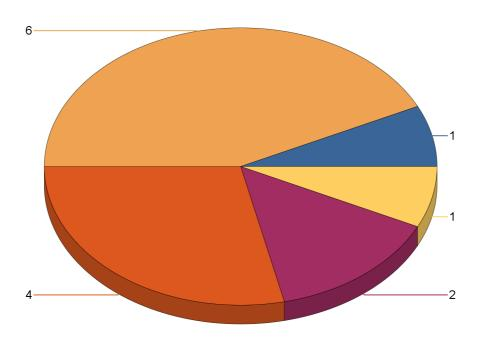
^{*} Legend shows Incident Type followed by Description (description shortened to 25 characters).

Report Period: 1/1/22 to 12/31/22

State: Utah

Fire Department: 35012 - Bluffdale FD

Fire Incident Type	# of Fires	% of Fires	Group Fires	% of Group
Structure Fires (110 - 123)	6	42.86%	2,019	30.56%
Vehicle Fires (130 - 138)	0	0.00%	1,070	16.19%
Outside Fires (140 - 173)	7	50.00%	3,139	47.51%
All Other Fires (100)	1	7.14%	379	5.74%
Total Fires	14	100.00%	6,607	100.00%



■ 10 - Fire, other ■ 11 - Structure Fire ■ 14 - Natural vegetation fire ■ 15 - Outside rubbish fire ■ 16 - Special outside fire

Number of Incidents

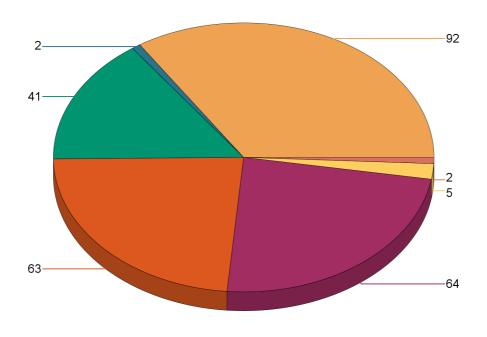
^{*} Legend shows Incident Type followed by Description (description shortened to 25 characters).

Report Period: 1/1/22 to 12/31/22

State: Utah

Fire Department: 35014 - West Valley City FD

Fire Incident Type	# of Fires	% of Fires	Group Fires	% of Group
Structure Fires (110 - 123)	94	34.94%	2,019	30.56%
Vehicle Fires (130 - 138)	41	15.24%	1,070	16.19%
Outside Fires (140 - 173)	134	49.81%	3,139	47.51%
All Other Fires (100)	0	0.00%	379	5.74%
Total Fires	269	100.00%	6,607	100.00%



Number of Incidents



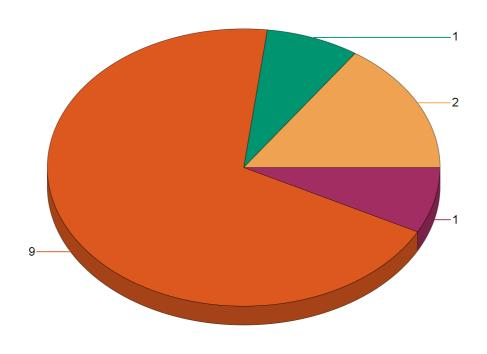
^{*} Legend shows Incident Type followed by Description (description shortened to 25 characters).

Report Period: 1/1/22 to 12/31/22

State: Utah

Fire Department: 37001 - Blandng Fire Department

Fire Incident Type	# of Fires	% of Fires	Group Fires	% of Group
Structure Fires (110 - 123)	2	15.38%	2,019	30.56%
Vehicle Fires (130 - 138)	1	7.69%	1,070	16.19%
Outside Fires (140 - 173)	10	76.92%	3,139	47.51%
All Other Fires (100)	0	0.00%	379	5.74%
Total Fires	13	100.00%	6,607	100.00%



Number of Incidents



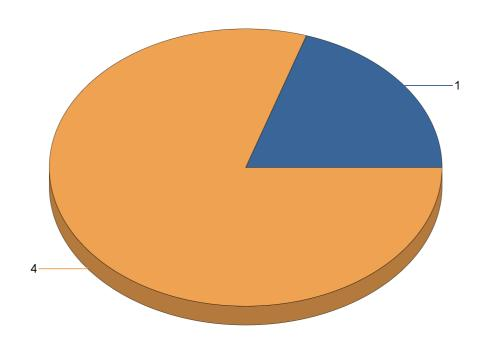
^{*} Legend shows Incident Type followed by Description (description shortened to 25 characters).

Report Period: 1/1/22 to 12/31/22

State: Utah

Fire Department: 37002 - Bluff Fire Department

Fire Incident Type	# of Fires	% of Fires	Group Fires	% of Group
Structure Fires (110 - 123)	4	80.00%	2,019	30.56%
Vehicle Fires (130 - 138)	0	0.00%	1,070	16.19%
Outside Fires (140 - 173)	0	0.00%	3,139	47.51%
All Other Fires (100)	1	20.00%	379	5.74%
Total Fires	5	100.00%	6,607	100.00%



Number of Incidents

■ 10 - Fire, other ■ 11 - Structure Fire

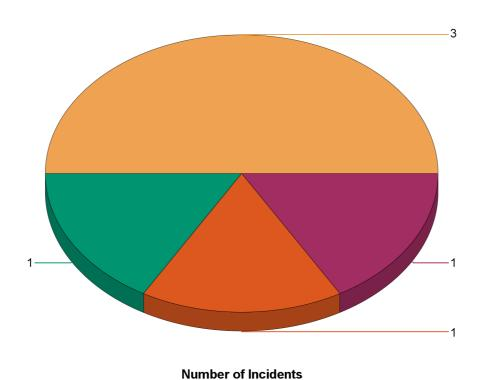
^{*} Legend shows Incident Type followed by Description (description shortened to 25 characters).

Report Period: 1/1/22 to 12/31/22

State: Utah

Fire Department: 37004 - Monticello Fire Department

Fire Incident Type	# of Fires	% of Fires	Group Fires	% of Group
Structure Fires (110 - 123)	3	50.00%	2,019	30.56%
Vehicle Fires (130 - 138)	1	16.67%	1,070	16.19%
Outside Fires (140 - 173)	2	33.33%	3,139	47.51%
All Other Fires (100)	0	0.00%	379	5.74%
Total Fires	6	100.00%	6,607	100.00%



^{■ 11 -} Structure Fire ■ 13 - Mobile property (vehicle) fire ■ 14 - Natural vegetation fire ■ 15 - Outside rubbish fire

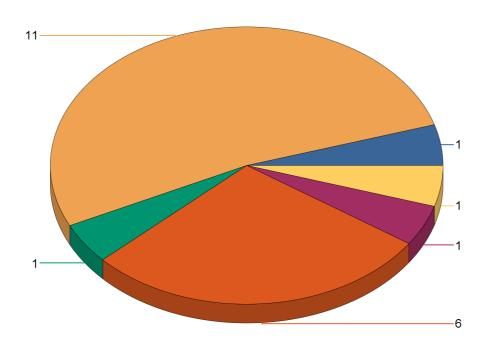
^{*} Legend shows Incident Type followed by Description (description shortened to 25 characters).

Report Period: 1/1/22 to 12/31/22

State: Utah

Fire Department: 39002 - Ephraim Fire Department

Fire Incident Type	# of Fires	% of Fires	Group Fires	% of Group
Structure Fires (110 - 123)	11	52.38%	2,019	30.56%
Vehicle Fires (130 - 138)	1	4.76%	1,070	16.19%
Outside Fires (140 - 173)	8	38.10%	3,139	47.51%
All Other Fires (100)	1	4.76%	379	5.74%
Total Fires	21	100.00%	6,607	100.00%



Number of Incidents



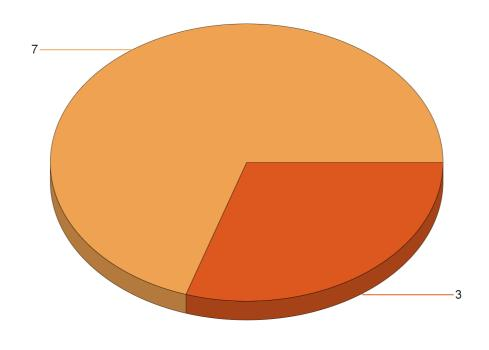
^{*} Legend shows Incident Type followed by Description (description shortened to 25 characters).

Report Period: 1/1/22 to 12/31/22

State: Utah

Fire Department: 39005 - Fountain Green Fire Department

Fire Incident Type	# of Fires	% of Fires	Group Fires	% of Group
Structure Fires (110 - 123)	7	70.00%	2,019	30.56%
Vehicle Fires (130 - 138)	0	0.00%	1,070	16.19%
Outside Fires (140 - 173)	3	30.00%	3,139	47.51%
All Other Fires (100)	0	0.00%	379	5.74%
Total Fires	10	100.00%	6,607	100.00%



Number of Incidents

■ 11 - Structure Fire ■ 14 - Natural vegetation fire

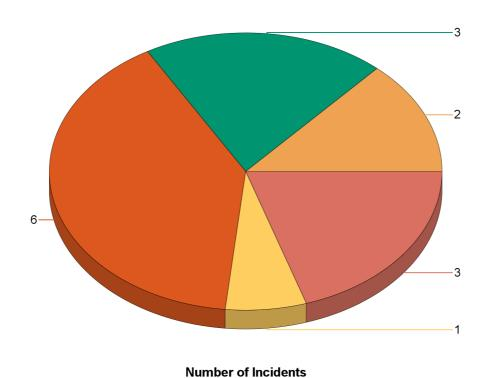
^{*} Legend shows Incident Type followed by Description (description shortened to 25 characters).

Report Period: 1/1/22 to 12/31/22

State: Utah

Fire Department: 39006 - Gunnison Fire Department

Fire Incident Type	# of Fires	% of Fires	Group Fires	% of Group
Structure Fires (110 - 123)	2	13.33%	2,019	30.56%
Vehicle Fires (130 - 138)	3	20.00%	1,070	16.19%
Outside Fires (140 - 173)	10	66.67%	3,139	47.51%
All Other Fires (100)	0	0.00%	379	5.74%
Total Fires	15	100.00%	6,607	100.00%





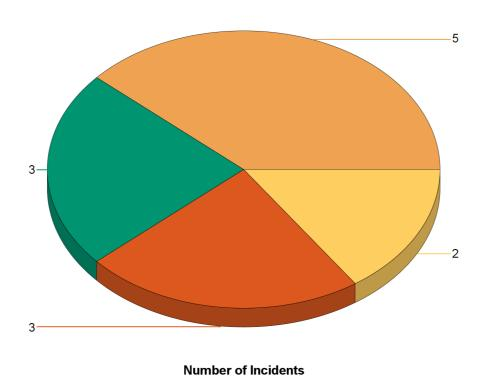
^{*} Legend shows Incident Type followed by Description (description shortened to 25 characters).

Report Period: 1/1/22 to 12/31/22

State: Utah

Fire Department: 39007 - Manti Fire Department

Fire Incident Type	# of Fires	% of Fires	Group Fires	% of Group
Structure Fires (110 - 123)	5	38.46%	2,019	30.56%
Vehicle Fires (130 - 138)	3	23.08%	1,070	16.19%
Outside Fires (140 - 173)	5	38.46%	3,139	47.51%
All Other Fires (100)	0	0.00%	379	5.74%
Total Fires	13	100.00%	6,607	100.00%



^{■ 11 -} Structure Fire ■ 13 - Mobile property (vehicle) fire ■ 14 - Natural vegetation fire ■ 16 - Special outside fire

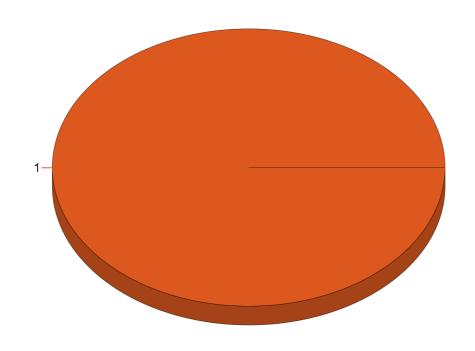
^{*} Legend shows Incident Type followed by Description (description shortened to 25 characters).

Report Period: 1/1/22 to 12/31/22

State: Utah

Fire Department: 39012 - Spring City FD

Fire Incident Type	# of Fires	% of Fires	Group Fires	% of Group
Structure Fires (110 - 123)	0	0.00%	2,019	30.56%
Vehicle Fires (130 - 138)	0	0.00%	1,070	16.19%
Outside Fires (140 - 173)	1	100.00%	3,139	47.51%
All Other Fires (100)	0	0.00%	379	5.74%
Total Fires	1	100.00%	6,607	100.00%



Number of Incidents

14 - Natural vegetation fire

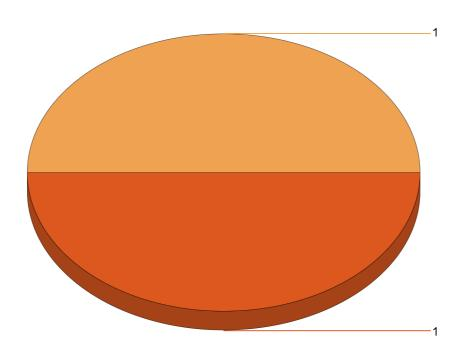
^{*} Legend shows Incident Type followed by Description (description shortened to 25 characters).

Report Period: 1/1/22 to 12/31/22

State: Utah

Fire Department: 39014 - Wales FD

Fire Incident Type	# of Fires	% of Fires	Group Fires	% of Group
Structure Fires (110 - 123)	1	50.00%	2,019	30.56%
Vehicle Fires (130 - 138)	0	0.00%	1,070	16.19%
Outside Fires (140 - 173)	1	50.00%	3,139	47.51%
All Other Fires (100)	0	0.00%	379	5.74%
Total Fires	2	100.00%	6,607	100.00%



Number of Incidents

■ 11 - Structure Fire ■ 14 - Natural vegetation fire

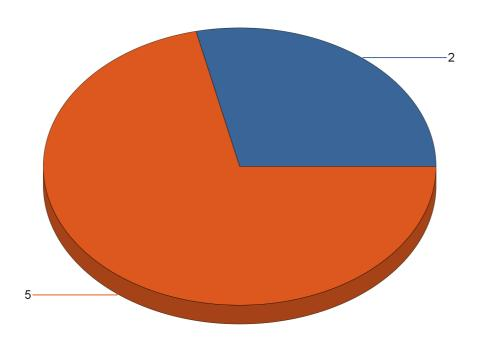
^{*} Legend shows Incident Type followed by Description (description shortened to 25 characters).

Report Period: 1/1/22 to 12/31/22

State: Utah

Fire Department: 41002 - Aurora FD

Fire Incident Type	# of Fires	% of Fires	Group Fires	% of Group
Structure Fires (110 - 123)	0	0.00%	2,019	30.56%
Vehicle Fires (130 - 138)	0	0.00%	1,070	16.19%
Outside Fires (140 - 173)	5	71.43%	3,139	47.51%
All Other Fires (100)	2	28.57%	379	5.74%
Total Fires	7	100.00%	6,607	100.00%



Number of Incidents

■ 10 - Fire, other ■ 14 - Natural vegetation fire

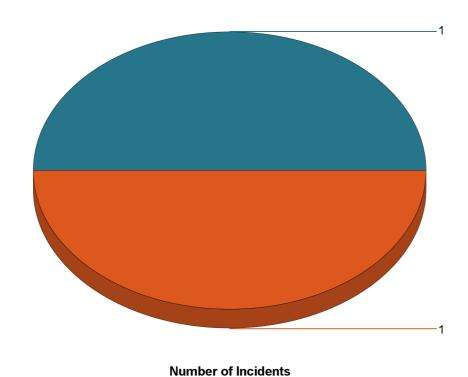
^{*} Legend shows Incident Type followed by Description (description shortened to 25 characters).

Report Period: 1/1/22 to 12/31/22

State: Utah

Fire Department: 41006 - Koosharem FD

Fire Incident Type	# of Fires	% of Fires	Group Fires	% of Group
Structure Fires (110 - 123)	1	50.00%	2,019	30.56%
Vehicle Fires (130 - 138)	0	0.00%	1,070	16.19%
Outside Fires (140 - 173)	1	50.00%	3,139	47.51%
All Other Fires (100)	0	0.00%	379	5.74%
Total Fires	2	100.00%	6,607	100.00%



^{■ 12 -} Fire in mobile property used as a fixed structure ■ 14 - Natural vegetation fire

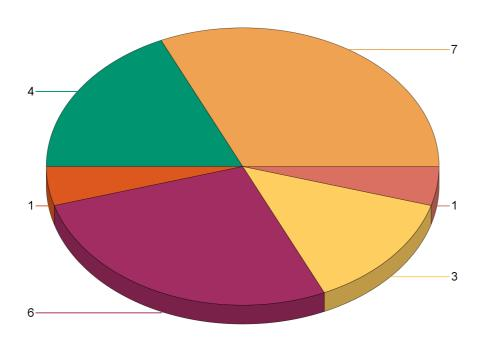
^{*} Legend shows Incident Type followed by Description (description shortened to 25 characters).

Report Period: 1/1/22 to 12/31/22

State: Utah

Fire Department: 41009 - Richfield FD

Fire Incident Type	# of Fires	% of Fires	Group Fires	% of Group
Structure Fires (110 - 123)	7	31.82%	2,019	30.56%
Vehicle Fires (130 - 138)	4	18.18%	1,070	16.19%
Outside Fires (140 - 173)	11	50.00%	3,139	47.51%
All Other Fires (100)	0	0.00%	379	5.74%
Total Fires	22	100.00%	6,607	100.00%



Number of Incidents



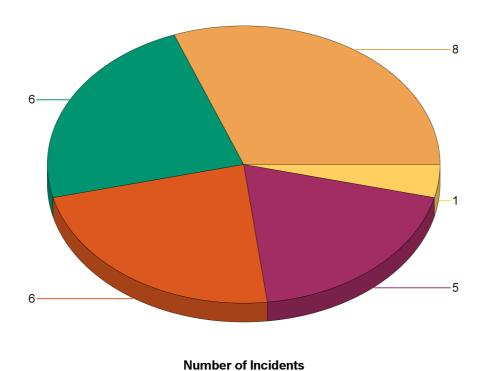
^{*} Legend shows Incident Type followed by Description (description shortened to 25 characters).

Report Period: 1/1/22 to 12/31/22

State: Utah

Fire Department: 43001 - North Summit FD

Fire Incident Type	# of Fires	% of Fires	Group Fires	% of Group
Structure Fires (110 - 123)	8	30.77%	2,019	30.56%
Vehicle Fires (130 - 138)	6	23.08%	1,070	16.19%
Outside Fires (140 - 173)	12	46.15%	3,139	47.51%
All Other Fires (100)	0	0.00%	379	5.74%
Total Fires	26	100.00%	6,607	100.00%





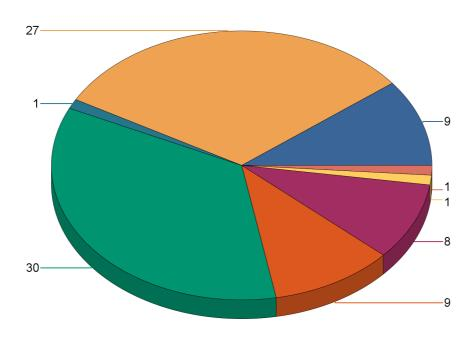
^{*} Legend shows Incident Type followed by Description (description shortened to 25 characters).

Report Period: 1/1/22 to 12/31/22

State: Utah

Fire Department: 43006 - Park City Fire District

Fire Incident Type	# of Fires	% of Fires	Group Fires	% of Group
Structure Fires (110 - 123)	28	32.56%	2,019	30.56%
Vehicle Fires (130 - 138)	30	34.88%	1,070	16.19%
Outside Fires (140 - 173)	19	22.09%	3,139	47.51%
All Other Fires (100)	9	10.47%	379	5.74%
Total Fires	86	100.00%	6,607	100.00%



■ 10 - Fire, other ■ 11 - Structure Fire ■ 12 - Fire in mobile property used as a fixed structure (vehicle) fire ■ 14 - Natural vegetation fire ■ 15 - Outside rubbish fire ■ 16 - Special outside fire □ 17 - Cultivated vegetation, crop fire

Number of Incidents

^{*} Legend shows Incident Type followed by Description (description shortened to 25 characters).

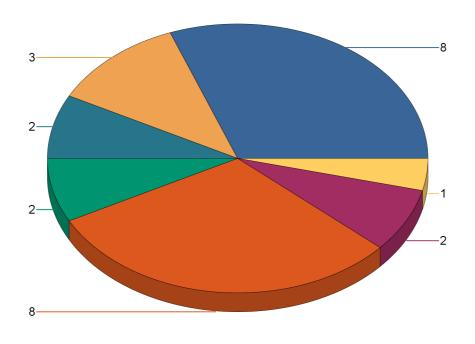
Report Period: 1/1/22 to 12/31/22

State: Utah

Fire Department: 43007 - South Summit FD

■ 10 - Fire, other ■ 11 - Structure Fire ■

Fire Incident Type	# of Fires	% of Fires	Group Fires	% of Group
Structure Fires (110 - 123)	5	19.23%	2,019	30.56%
Vehicle Fires (130 - 138)	2	7.69%	1,070	16.19%
Outside Fires (140 - 173)	11	42.31%	3,139	47.51%
All Other Fires (100)	8	30.77%	379	5.74%
Total Fires	26	100.00%	6,607	100.00%



Number of Incidents

12 - Fire in mobile property used as a fixed structure 13 - Mobile property (vehicle) fire

■ 14 - Natural vegetation fire ■ 15 - Outside rubbish fire ■ 16 - Special outside fire

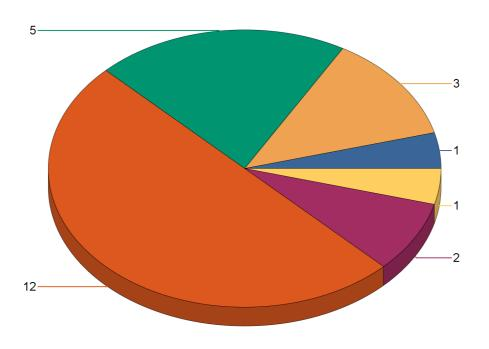
^{*} Legend shows Incident Type followed by Description (description shortened to 25 characters).

Report Period: 1/1/22 to 12/31/22

State: Utah

Fire Department: 45005 - Stockton Fire Department

Fire Incident Type	# of Fires	% of Fires	Group Fires	% of Group
Structure Fires (110 - 123)	3	12.50%	2,019	30.56%
Vehicle Fires (130 - 138)	5	20.83%	1,070	16.19%
Outside Fires (140 - 173)	15	62.50%	3,139	47.51%
All Other Fires (100)	1	4.17%	379	5.74%
Total Fires	24	100.00%	6,607	100.00%



Number of Incidents



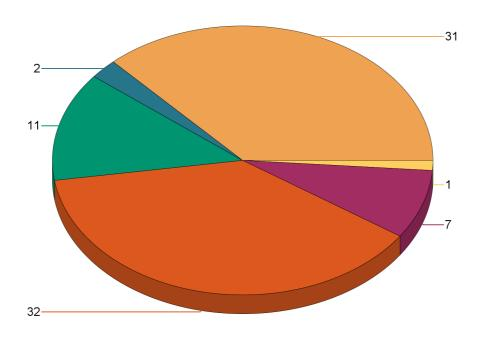
^{*} Legend shows Incident Type followed by Description (description shortened to 25 characters).

Report Period: 1/1/22 to 12/31/22

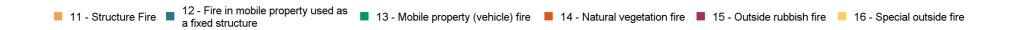
State: Utah

Fire Department: 45006 - Tooele City Fire Department

Fire Incident Type	# of Fires	% of Fires	Group Fires	% of Group
Structure Fires (110 - 123)	33	39.29%	2,019	30.56%
Vehicle Fires (130 - 138)	11	13.10%	1,070	16.19%
Outside Fires (140 - 173)	40	47.62%	3,139	47.51%
All Other Fires (100)	0	0.00%	379	5.74%
Total Fires	84	100.00%	6,607	100.00%



Number of Incidents



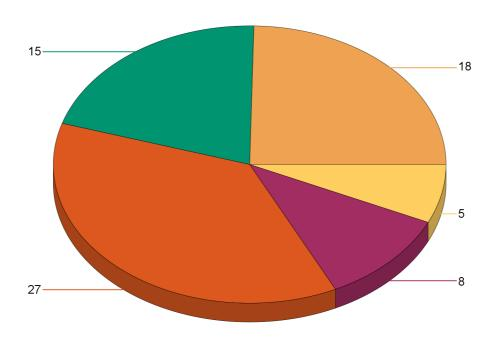
^{*} Legend shows Incident Type followed by Description (description shortened to 25 characters).

Report Period: 1/1/22 to 12/31/22


State: Utah

Fire Department: 45011 - North Tooele County Fire Dept

Fire Incident Type	# of Fires	% of Fires	Group Fires	% of Group
Structure Fires (110 - 123)	18	24.66%	2,019	30.56%
Vehicle Fires (130 - 138)	15	20.55%	1,070	16.19%
Outside Fires (140 - 173)	40	54.79%	3,139	47.51%
All Other Fires (100)	0	0.00%	379	5.74%
Total Fires	73	100.00%	6,607	100.00%



Number of Incidents



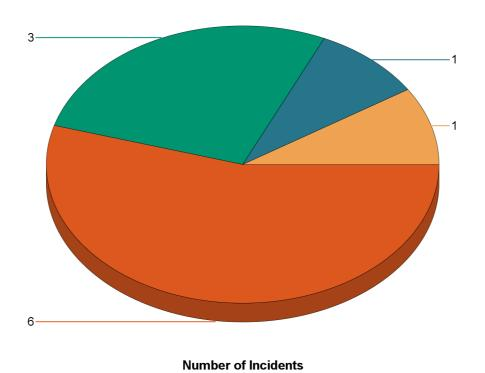
^{*} Legend shows Incident Type followed by Description (description shortened to 25 characters).

Report Period: 1/1/22 to 12/31/22

State: Utah

Fire Department: 45014 - Tooele County UT

Fire Incident Type	# of Fires	% of Fires	Group Fires	% of Group
Structure Fires (110 - 123)	2	18.18%	2,019	30.56%
Vehicle Fires (130 - 138)	3	27.27%	1,070	16.19%
Outside Fires (140 - 173)	6	54.55%	3,139	47.51%
All Other Fires (100)	0	0.00%	379	5.74%
Total Fires	11	100.00%	6,607	100.00%



^{■ 11 -} Structure Fire ■ 12 - Fire in mobile property used as a fixed structure ■ 13 - Mobile property (vehicle) fire ■ 14 - Natural vegetation fire

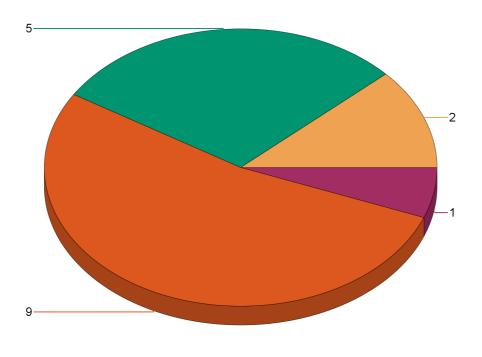
^{*} Legend shows Incident Type followed by Description (description shortened to 25 characters).

Report Period: 1/1/22 to 12/31/22

State: Utah

Fire Department: 45015 - Tooele Terra Ibapah Co. FD

Fire Incident Type	# of Fires	% of Fires	Group Fires	% of Group
Structure Fires (110 - 123)	2	11.76%	2,019	30.56%
Vehicle Fires (130 - 138)	5	29.41%	1,070	16.19%
Outside Fires (140 - 173)	10	58.82%	3,139	47.51%
All Other Fires (100)	0	0.00%	379	5.74%
Total Fires	17	100.00%	6,607	100.00%



Number of Incidents

^{■ 11 -} Structure Fire ■ 13 - Mobile property (vehicle) fire ■ 14 - Natural vegetation fire ■ 15 - Outside rubbish fire

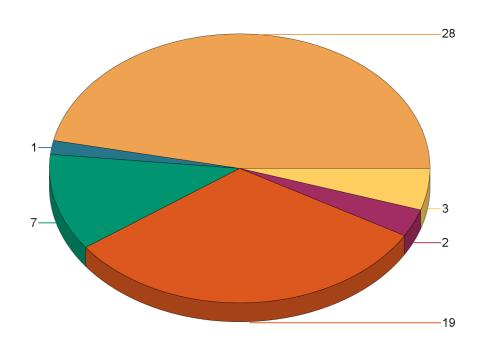
^{*} Legend shows Incident Type followed by Description (description shortened to 25 characters).

Report Period: 1/1/22 to 12/31/22


State: Utah

Fire Department: 47004 - Vernal City/Uintah County Fire

Fire Incident Type	# of Fires	% of Fires	Group Fires	% of Group
Structure Fires (110 - 123)	29	48.33%	2,019	30.56%
Vehicle Fires (130 - 138)	7	11.67%	1,070	16.19%
Outside Fires (140 - 173)	24	40.00%	3,139	47.51%
All Other Fires (100)	0	0.00%	379	5.74%
Total Fires	60	100.00%	6,607	100.00%



Number of Incidents



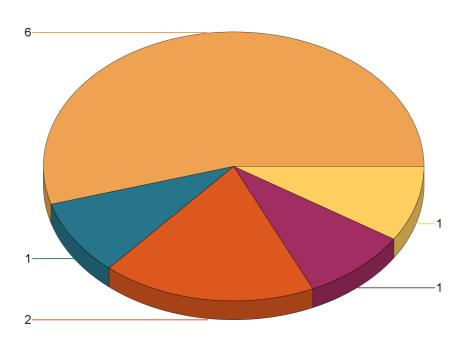
^{*} Legend shows Incident Type followed by Description (description shortened to 25 characters).

Report Period: 1/1/22 to 12/31/22

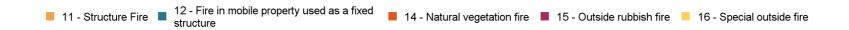
State: Utah

Fire Department: 47005 - Lapoint/Tridell FD

Fire Incident Type	# of Fires	% of Fires	Group Fires	% of Group
Structure Fires (110 - 123)	7	63.64%	2,019	30.56%
Vehicle Fires (130 - 138)	0	0.00%	1,070	16.19%
Outside Fires (140 - 173)	4	36.36%	3,139	47.51%
All Other Fires (100)	0	0.00%	379	5.74%
Total Fires	11	100.00%	6,607	100.00%



Number of Incidents



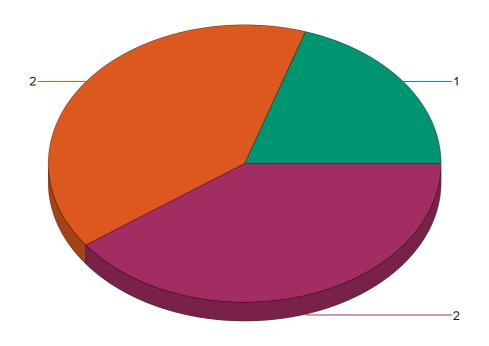
^{*} Legend shows Incident Type followed by Description (description shortened to 25 characters).

Report Period: 1/1/22 to 12/31/22


State: Utah

Fire Department: 47006 - Jensen FD

Fire Incident Type	# of Fires	% of Fires	Group Fires	% of Group
Structure Fires (110 - 123)	0	0.00%	2,019	30.56%
Vehicle Fires (130 - 138)	1	20.00%	1,070	16.19%
Outside Fires (140 - 173)	4	80.00%	3,139	47.51%
All Other Fires (100)	0	0.00%	379	5.74%
Total Fires	5	100.00%	6,607	100.00%



Number of Incidents



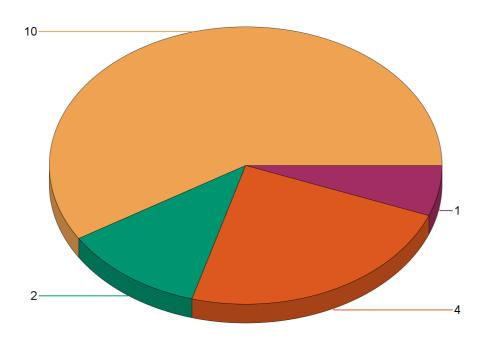
^{*} Legend shows Incident Type followed by Description (description shortened to 25 characters).

Report Period: 1/1/22 to 12/31/22

State: Utah

Fire Department: 47007 - Naples FD

Fire Incident Type	# of Fires	% of Fires	Group Fires	% of Group
Structure Fires (110 - 123)	10	58.82%	2,019	30.56%
Vehicle Fires (130 - 138)	2	11.76%	1,070	16.19%
Outside Fires (140 - 173)	5	29.41%	3,139	47.51%
All Other Fires (100)	0	0.00%	379	5.74%
Total Fires	17	100.00%	6,607	100.00%



Number of Incidents



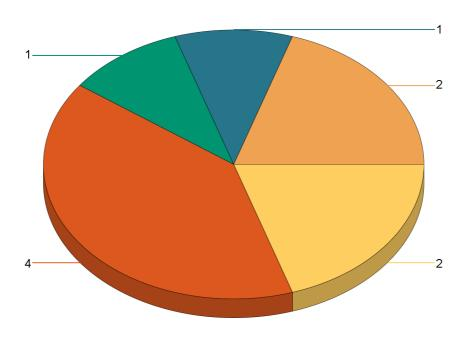
^{*} Legend shows Incident Type followed by Description (description shortened to 25 characters).

Report Period: 1/1/22 to 12/31/22

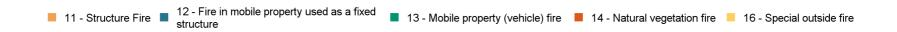
State: Utah

Fire Department: 47008 - Avalon FD

Fire Incident Type	# of Fires	% of Fires	Group Fires	% of Group
Structure Fires (110 - 123)	3	30.00%	2,019	30.56%
Vehicle Fires (130 - 138)	1	10.00%	1,070	16.19%
Outside Fires (140 - 173)	6	60.00%	3,139	47.51%
All Other Fires (100)	0	0.00%	379	5.74%
Total Fires	10	100.00%	6,607	100.00%



Number of Incidents



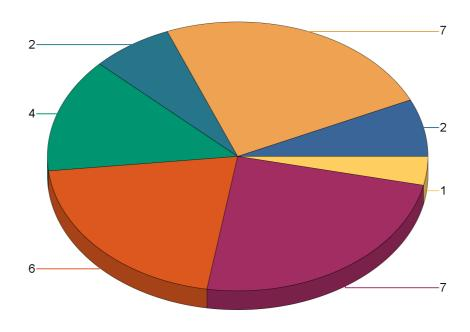
^{*} Legend shows Incident Type followed by Description (description shortened to 25 characters).

Report Period: 1/1/22 to 12/31/22


State: Utah

Fire Department: 49001 - Lone Peak Fire District

Fire Incident Type	# of Fires	% of Fires	Group Fires	% of Group
Structure Fires (110 - 123)	9	31.03%	2,019	30.56%
Vehicle Fires (130 - 138)	4	13.79%	1,070	16.19%
Outside Fires (140 - 173)	14	48.28%	3,139	47.51%
All Other Fires (100)	2	6.90%	379	5.74%
Total Fires	29	100.00%	6,607	100.00%



Number of Incidents



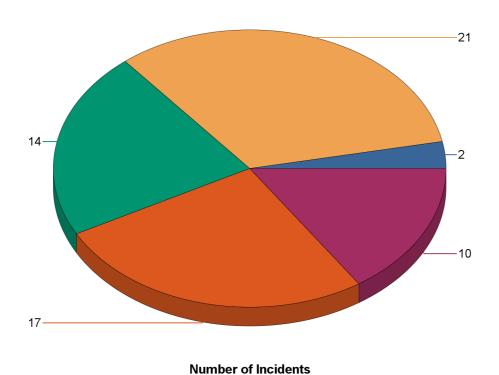
^{*} Legend shows Incident Type followed by Description (description shortened to 25 characters).

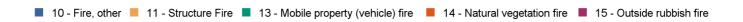
Report Period: 1/1/22 to 12/31/22

State: Utah

Fire Department: 49002 - American Fork Fire Department

Fire Incident Type	# of Fires	% of Fires	Group Fires	% of Group
Structure Fires (110 - 123)	21	32.81%	2,019	30.56%
Vehicle Fires (130 - 138)	14	21.88%	1,070	16.19%
Outside Fires (140 - 173)	27	42.19%	3,139	47.51%
All Other Fires (100)	2	3.13%	379	5.74%
Total Fires	64	100.00%	6,607	100.00%





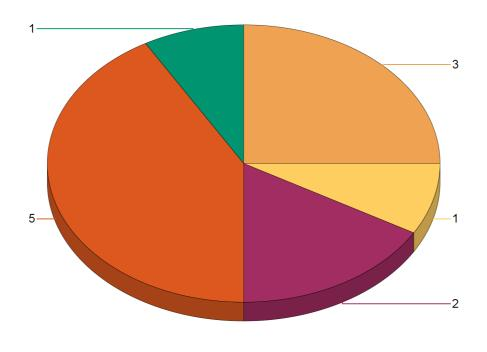
^{*} Legend shows Incident Type followed by Description (description shortened to 25 characters).

Report Period: 1/1/22 to 12/31/22

State: Utah

Fire Department: 49004 - Genola Fire Department

Fire Incident Type	# of Fires	% of Fires	Group Fires	% of Group
Structure Fires (110 - 123)	3	25.00%	2,019	30.56%
Vehicle Fires (130 - 138)	1	8.33%	1,070	16.19%
Outside Fires (140 - 173)	8	66.67%	3,139	47.51%
All Other Fires (100)	0	0.00%	379	5.74%
Total Fires	12	100.00%	6,607	100.00%





Number of Incidents

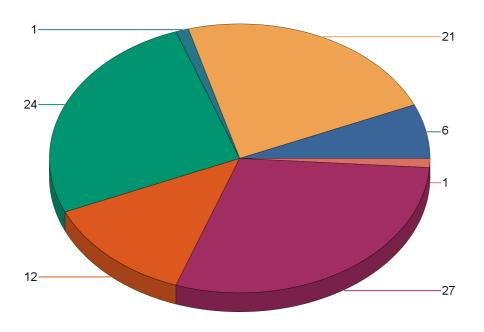
^{*} Legend shows Incident Type followed by Description (description shortened to 25 characters).

Report Period: 1/1/22 to 12/31/22

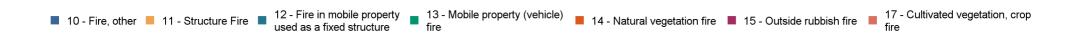
State: Utah

Fire Department: 49007 - Lehi Fire Department

Fire Incident Type	# of Fires	% of Fires	Group Fires	% of Group
Structure Fires (110 - 123)	22	23.91%	2,019	30.56%
Vehicle Fires (130 - 138)	24	26.09%	1,070	16.19%
Outside Fires (140 - 173)	40	43.48%	3,139	47.51%
All Other Fires (100)	6	6.52%	379	5.74%
Total Fires	92	100.00%	6,607	100.00%



Number of Incidents



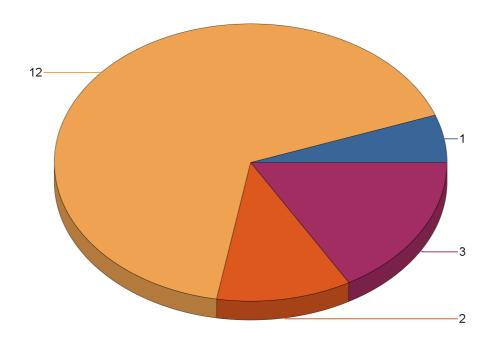
^{*} Legend shows Incident Type followed by Description (description shortened to 25 characters).

Report Period: 1/1/22 to 12/31/22

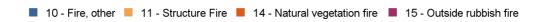
State: Utah

Fire Department: 49009 - Mapleton Fire Department

Fire Incident Type	# of Fires	% of Fires	Group Fires	% of Group
Structure Fires (110 - 123)	12	66.67%	2,019	30.56%
Vehicle Fires (130 - 138)	0	0.00%	1,070	16.19%
Outside Fires (140 - 173)	5	27.78%	3,139	47.51%
All Other Fires (100)	1	5.56%	379	5.74%
Total Fires	18	100.00%	6,607	100.00%



Number of Incidents



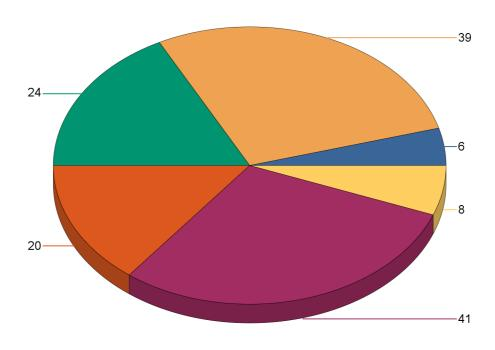
^{*} Legend shows Incident Type followed by Description (description shortened to 25 characters).

Report Period: 1/1/22 to 12/31/22

State: Utah

Fire Department: 49010 - Orem Fire Department

Fire Incident Type	# of Fires	% of Fires	Group Fires	% of Group
Structure Fires (110 - 123)	39	28.26%	2,019	30.56%
Vehicle Fires (130 - 138)	24	17.39%	1,070	16.19%
Outside Fires (140 - 173)	69	50.00%	3,139	47.51%
All Other Fires (100)	6	4.35%	379	5.74%
Total Fires	138	100.00%	6,607	100.00%



Number of Incidents



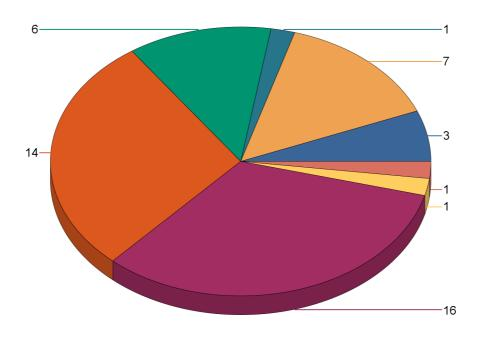
^{*} Legend shows Incident Type followed by Description (description shortened to 25 characters).

Report Period: 1/1/22 to 12/31/22

State: Utah

Fire Department: 49011 - Payson Fire Department

Fire Incident Type	# of Fires	% of Fires	Group Fires	% of Group
Structure Fires (110 - 123)	8	16.33%	2,019	30.56%
Vehicle Fires (130 - 138)	6	12.24%	1,070	16.19%
Outside Fires (140 - 173)	32	65.31%	3,139	47.51%
All Other Fires (100)	3	6.12%	379	5.74%
Total Fires	49	100.00%	6,607	100.00%



Number of Incidents



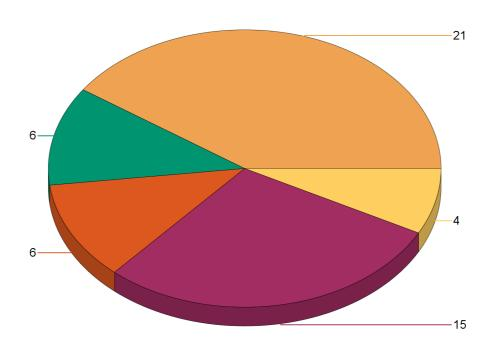
^{*} Legend shows Incident Type followed by Description (description shortened to 25 characters).

Report Period: 1/1/22 to 12/31/22


State: Utah

Fire Department: 49012 - Pleasant Grove Fire Department

Fire Incident Type	# of Fires	% of Fires	Group Fires	% of Group
Structure Fires (110 - 123)	21	40.38%	2,019	30.56%
Vehicle Fires (130 - 138)	6	11.54%	1,070	16.19%
Outside Fires (140 - 173)	25	48.08%	3,139	47.51%
All Other Fires (100)	0	0.00%	379	5.74%
Total Fires	52	100.00%	6,607	100.00%



Number of Incidents



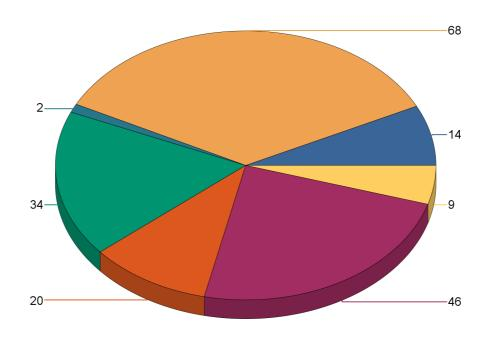
^{*} Legend shows Incident Type followed by Description (description shortened to 25 characters).

Report Period: 1/1/22 to 12/31/22


State: Utah

Fire Department: 49013 - Provo Fire Department

Fire Incident Type	# of Fires	% of Fires	Group Fires	% of Group
Structure Fires (110 - 123)	70	36.27%	2,019	30.56%
Vehicle Fires (130 - 138)	34	17.62%	1,070	16.19%
Outside Fires (140 - 173)	75	38.86%	3,139	47.51%
All Other Fires (100)	14	7.25%	379	5.74%
Total Fires	193	100.00%	6,607	100.00%



Number of Incidents



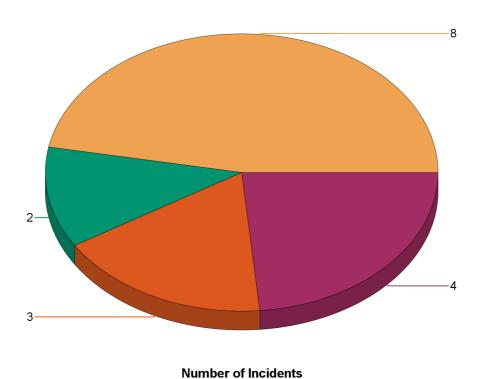
^{*} Legend shows Incident Type followed by Description (description shortened to 25 characters).

Report Period: 1/1/22 to 12/31/22

State: Utah

Fire Department: 49014 - Salem Station 1

Fire Incident Type	# of Fires	% of Fires	Group Fires	% of Group
Structure Fires (110 - 123)	8	47.06%	2,019	30.56%
Vehicle Fires (130 - 138)	2	11.76%	1,070	16.19%
Outside Fires (140 - 173)	7	41.18%	3,139	47.51%
All Other Fires (100)	0	0.00%	379	5.74%
Total Fires	17	100.00%	6,607	100.00%



^{■ 11 -} Structure Fire ■ 13 - Mobile property (vehicle) fire ■ 14 - Natural vegetation fire ■ 15 - Outside rubbish fire

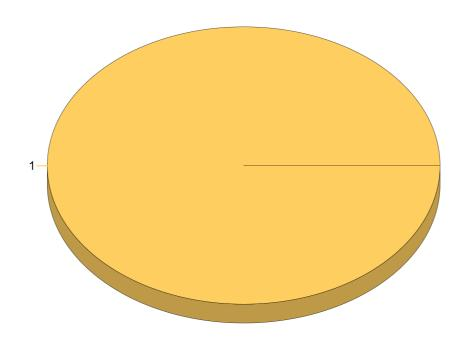
^{*} Legend shows Incident Type followed by Description (description shortened to 25 characters).

Report Period: 1/1/22 to 12/31/22

State: Utah

Fire Department: 49015 - Elk Ridge Fire Department

Fire Incident Type	# of Fires	% of Fires	Group Fires	% of Group
Structure Fires (110 - 123)	0	0.00%	2,019	30.56%
Vehicle Fires (130 - 138)	0	0.00%	1,070	16.19%
Outside Fires (140 - 173)	1	100.00%	3,139	47.51%
All Other Fires (100)	0	0.00%	379	5.74%
Total Fires	1	100.00%	6,607	100.00%



Number of Incidents

16 - Special outside fire

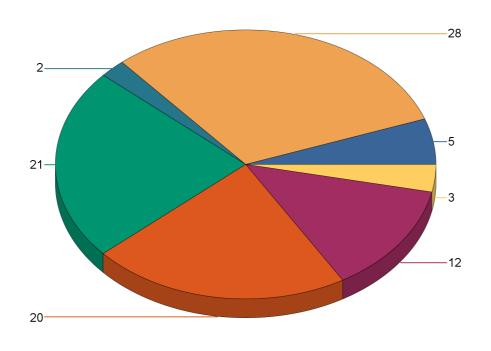
^{*} Legend shows Incident Type followed by Description (description shortened to 25 characters).


Report Period: 1/1/22 to 12/31/22


State: Utah

Fire Department: 49017 - Spanish Fork Fire Department (

Fire Incident Type	# of Fires	% of Fires	Group Fires	% of Group
Structure Fires (110 - 123)	30	32.97%	2,019	30.56%
Vehicle Fires (130 - 138)	21	23.08%	1,070	16.19%
Outside Fires (140 - 173)	35	38.46%	3,139	47.51%
All Other Fires (100)	5	5.49%	379	5.74%
Total Fires	91	100.00%	6,607	100.00%







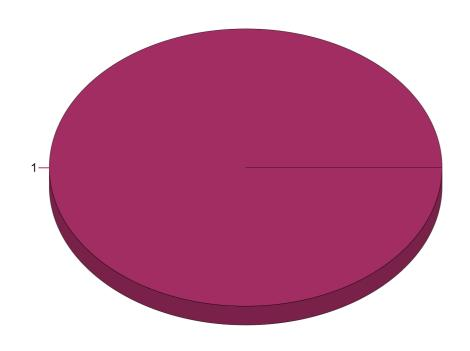
^{*} Legend shows Incident Type followed by Description (description shortened to 25 characters).

Report Period: 1/1/22 to 12/31/22

State: Utah

Fire Department: 49020 - North Fork Fire Department

Fire Incident Type	# of Fires	% of Fires	Group Fires	% of Group
Structure Fires (110 - 123)	0	0.00%	2,019	30.56%
Vehicle Fires (130 - 138)	0	0.00%	1,070	16.19%
Outside Fires (140 - 173)	1	100.00%	3,139	47.51%
All Other Fires (100)	0	0.00%	379	5.74%
Total Fires	1	100.00%	6,607	100.00%



Number of Incidents

■ 15 - Outside rubbish fire

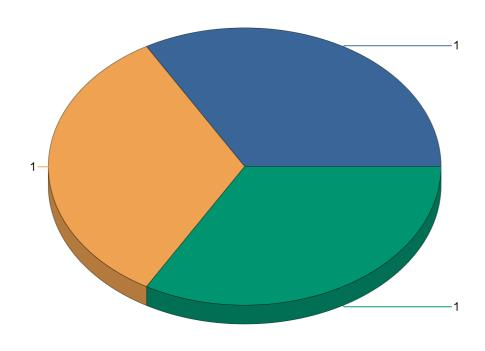
^{*} Legend shows Incident Type followed by Description (description shortened to 25 characters).

Report Period: 1/1/22 to 12/31/22

State: Utah

Fire Department: 49021 - Woodland Hills Fire Department

Fire Incident Type	# of Fires	% of Fires	Group Fires	% of Group
Structure Fires (110 - 123)	1	33.33%	2,019	30.56%
Vehicle Fires (130 - 138)	1	33.33%	1,070	16.19%
Outside Fires (140 - 173)	0	0.00%	3,139	47.51%
All Other Fires (100)	1	33.33%	379	5.74%
Total Fires	3	100.00%	6,607	100.00%



Number of Incidents

■ 10 - Fire, other ■ 11 - Structure Fire ■ 13 - Mobile property (vehicle) fire

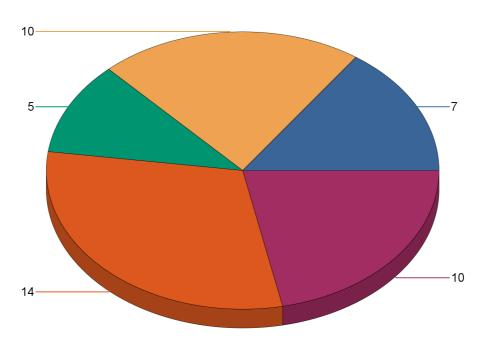
^{*} Legend shows Incident Type followed by Description (description shortened to 25 characters).

Report Period: 1/1/22 to 12/31/22


State: Utah

Fire Department: 49025 - Saratoga Springs Fire & Rescue

Fire Incident Type	# of Fires	% of Fires	Group Fires	% of Group
Structure Fires (110 - 123)	10	21.74%	2,019	30.56%
Vehicle Fires (130 - 138)	5	10.87%	1,070	16.19%
Outside Fires (140 - 173)	24	52.17%	3,139	47.51%
All Other Fires (100)	7	15.22%	379	5.74%
Total Fires	46	100.00%	6,607	100.00%



Number of Incidents



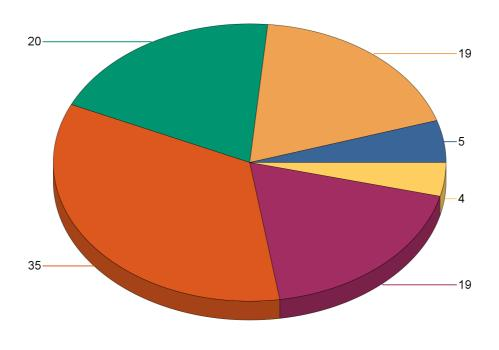
^{*} Legend shows Incident Type followed by Description (description shortened to 25 characters).

Report Period: 1/1/22 to 12/31/22

State: Utah

Fire Department: 51002 - Wasatch County Fire District

Fire Incident Type	# of Fires	% of Fires	Group Fires	% of Group
Structure Fires (110 - 123)	19	18.63%	2,019	30.56%
Vehicle Fires (130 - 138)	20	19.61%	1,070	16.19%
Outside Fires (140 - 173)	58	56.86%	3,139	47.51%
All Other Fires (100)	5	4.90%	379	5.74%
Total Fires	102	100.00%	6,607	100.00%





Number of Incidents

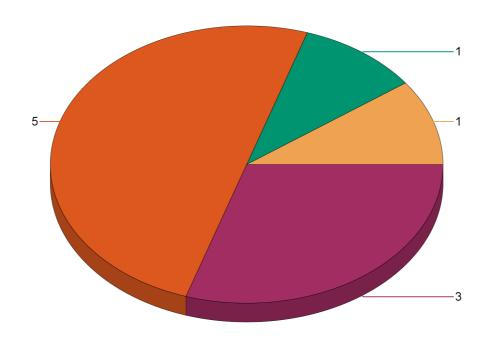
^{*} Legend shows Incident Type followed by Description (description shortened to 25 characters).

Report Period: 1/1/22 to 12/31/22

State: Utah

Fire Department: 53003 - Hildale Fire Department

Fire Incident Type	# of Fires	% of Fires	Group Fires	% of Group
Structure Fires (110 - 123)	1	10.00%	2,019	30.56%
Vehicle Fires (130 - 138)	1	10.00%	1,070	16.19%
Outside Fires (140 - 173)	8	80.00%	3,139	47.51%
All Other Fires (100)	0	0.00%	379	5.74%
Total Fires	10	100.00%	6,607	100.00%



Number of Incidents

^{■ 11 -} Structure Fire ■ 13 - Mobile property (vehicle) fire ■ 14 - Natural vegetation fire ■ 15 - Outside rubbish fire

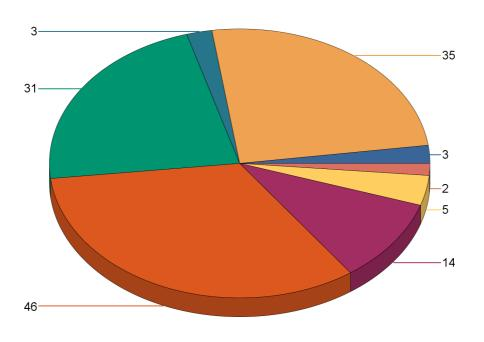
^{*} Legend shows Incident Type followed by Description (description shortened to 25 characters).

Report Period: 1/1/22 to 12/31/22

State: Utah

Fire Department: 53004 - Hurricane Valley Fire District

Fire Incident Type	# of Fires	% of Fires	Group Fires	% of Group
Structure Fires (110 - 123)	38	27.34%	2,019	30.56%
Vehicle Fires (130 - 138)	31	22.30%	1,070	16.19%
Outside Fires (140 - 173)	67	48.20%	3,139	47.51%
All Other Fires (100)	3	2.16%	379	5.74%
Total Fires	139	100.00%	6,607	100.00%



Number of Incidents



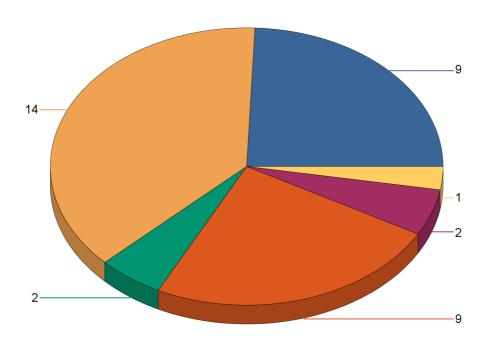
^{*} Legend shows Incident Type followed by Description (description shortened to 25 characters).

Report Period: 1/1/22 to 12/31/22

State: Utah

Fire Department: 53009 - Santa Clara Fire Department

Fire Incident Type	# of Fires	% of Fires	Group Fires	% of Group
Structure Fires (110 - 123)	14	37.84%	2,019	30.56%
Vehicle Fires (130 - 138)	2	5.41%	1,070	16.19%
Outside Fires (140 - 173)	12	32.43%	3,139	47.51%
All Other Fires (100)	9	24.32%	379	5.74%
Total Fires	37	100.00%	6,607	100.00%



Number of Incidents



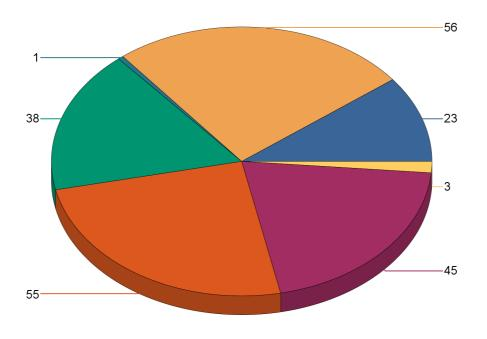
^{*} Legend shows Incident Type followed by Description (description shortened to 25 characters).

Report Period: 1/1/22 to 12/31/22

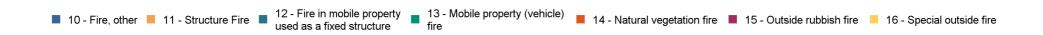
State: Utah

Fire Department: 53011 - St. George Fire Department

Fire Incident Type	# of Fires	% of Fires	Group Fires	% of Group
Structure Fires (110 - 123)	57	25.79%	2,019	30.56%
Vehicle Fires (130 - 138)	38	17.19%	1,070	16.19%
Outside Fires (140 - 173)	103	46.61%	3,139	47.51%
All Other Fires (100)	23	10.41%	379	5.74%
Total Fires	221	100.00%	6,607	100.00%



Number of Incidents



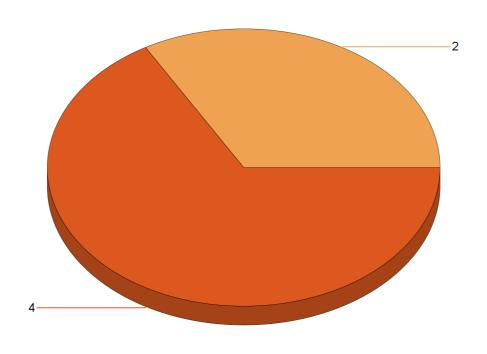
^{*} Legend shows Incident Type followed by Description (description shortened to 25 characters).

Report Period: 1/1/22 to 12/31/22

State: Utah

Fire Department: 53013 - Veyo Fire Department

Fire Incident Type	# of Fires	% of Fires	Group Fires	% of Group
Structure Fires (110 - 123)	2	33.33%	2,019	30.56%
Vehicle Fires (130 - 138)	0	0.00%	1,070	16.19%
Outside Fires (140 - 173)	4	66.67%	3,139	47.51%
All Other Fires (100)	0	0.00%	379	5.74%
Total Fires	6	100.00%	6,607	100.00%



Number of Incidents

■ 11 - Structure Fire ■ 14 - Natural vegetation fire

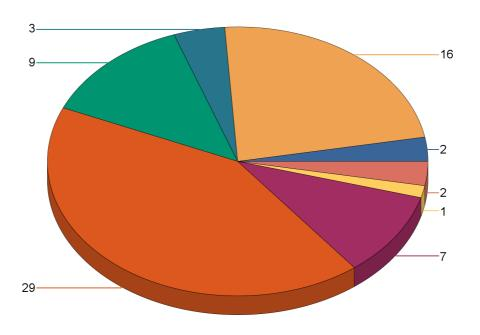
^{*} Legend shows Incident Type followed by Description (description shortened to 25 characters).

Report Period: 1/1/22 to 12/31/22

State: Utah

Fire Department: 53015 - Washington City Fire Dept

Fire Incident Type	# of Fires	% of Fires	Group Fires	% of Group
Structure Fires (110 - 123)	19	27.54%	2,019	30.56%
Vehicle Fires (130 - 138)	9	13.04%	1,070	16.19%
Outside Fires (140 - 173)	39	56.52%	3,139	47.51%
All Other Fires (100)	2	2.90%	379	5.74%
Total Fires	69	100.00%	6,607	100.00%



Number of Incidents



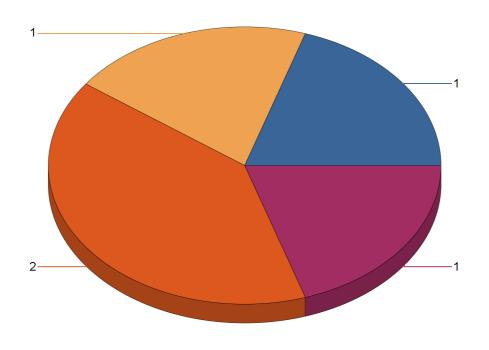
^{*} Legend shows Incident Type followed by Description (description shortened to 25 characters).

Report Period: 1/1/22 to 12/31/22


State: Utah

Fire Department: 53018 - Pine Valley Fire Department

Fire Incident Type	# of Fires	% of Fires	Group Fires	% of Group
Structure Fires (110 - 123)	1	20.00%	2,019	30.56%
Vehicle Fires (130 - 138)	0	0.00%	1,070	16.19%
Outside Fires (140 - 173)	3	60.00%	3,139	47.51%
All Other Fires (100)	1	20.00%	379	5.74%
Total Fires	5	100.00%	6,607	100.00%



Number of Incidents



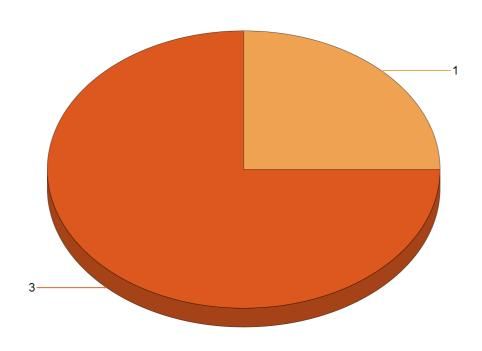
^{*} Legend shows Incident Type followed by Description (description shortened to 25 characters).

Report Period: 1/1/22 to 12/31/22

State: Utah

Fire Department: 53019 - Central Fire Department

Fire Incident Type	# of Fires	% of Fires	Group Fires	% of Group
Structure Fires (110 - 123)	1	25.00%	2,019	30.56%
Vehicle Fires (130 - 138)	0	0.00%	1,070	16.19%
Outside Fires (140 - 173)	3	75.00%	3,139	47.51%
All Other Fires (100)	0	0.00%	379	5.74%
Total Fires	4	100.00%	6,607	100.00%



Number of Incidents

■ 11 - Structure Fire ■ 14 - Natural vegetation fire

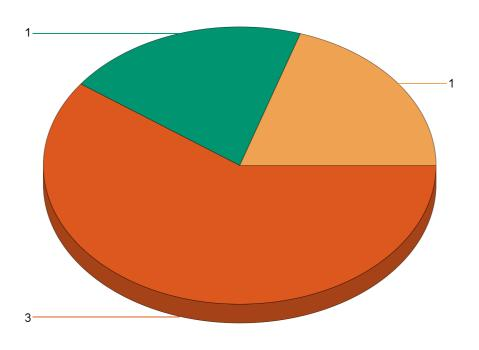
^{*} Legend shows Incident Type followed by Description (description shortened to 25 characters).

Report Period: 1/1/22 to 12/31/22

State: Utah

Fire Department: 53020 - Dammeron Valley Fire Dept

Fire Incident Type	# of Fires	% of Fires	Group Fires	% of Group
Structure Fires (110 - 123)	1	20.00%	2,019	30.56%
Vehicle Fires (130 - 138)	1	20.00%	1,070	16.19%
Outside Fires (140 - 173)	3	60.00%	3,139	47.51%
All Other Fires (100)	0	0.00%	379	5.74%
Total Fires	5	100.00%	6,607	100.00%



Number of Incidents

■ 11 - Structure Fire ■ 13 - Mobile property (vehicle) fire ■ 14 - Natural vegetation fire

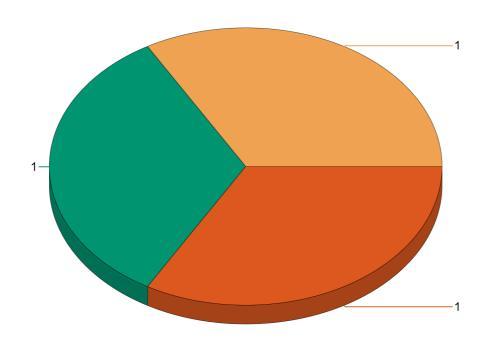
^{*} Legend shows Incident Type followed by Description (description shortened to 25 characters).


Report Period: 1/1/22 to 12/31/22

State: Utah

Fire Department: 53025 - Brookside Fire Department

Fire Incident Type	# of Fires	% of Fires	Group Fires	% of Group
Structure Fires (110 - 123)	1	33.33%	2,019	30.56%
Vehicle Fires (130 - 138)	1	33.33%	1,070	16.19%
Outside Fires (140 - 173)	1	33.33%	3,139	47.51%
All Other Fires (100)	0	0.00%	379	5.74%
Total Fires	3	100.00%	6,607	100.00%





Number of Incidents

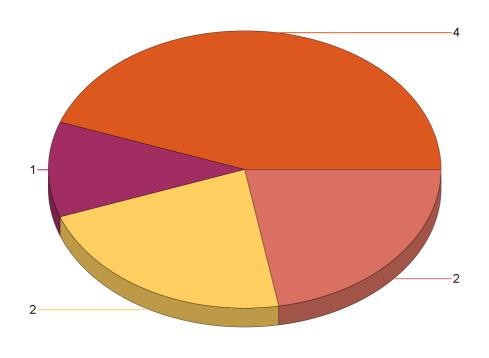
^{*} Legend shows Incident Type followed by Description (description shortened to 25 characters).

Report Period: 1/1/22 to 12/31/22

State: Utah

Fire Department: 55008 - Wayne County FD

Fire Incident Type	# of Fires	% of Fires	Group Fires	% of Group
Structure Fires (110 - 123)	0	0.00%	2,019	30.56%
Vehicle Fires (130 - 138)	0	0.00%	1,070	16.19%
Outside Fires (140 - 173)	9	100.00%	3,139	47.51%
All Other Fires (100)	0	0.00%	379	5.74%
Total Fires	9	100.00%	6,607	100.00%



■ 14 - Natural vegetation fire ■ 15 - Outside rubbish fire ■ 16 - Special outside fire ■ 17 - Cultivated vegetation, crop fire

Number of Incidents

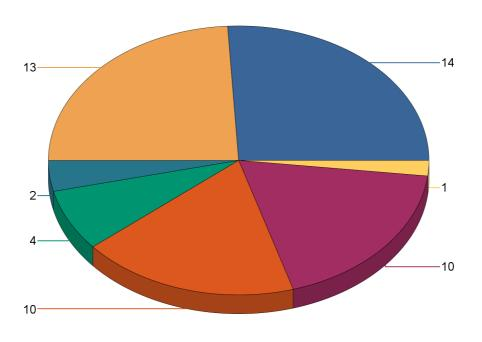
^{*} Legend shows Incident Type followed by Description (description shortened to 25 characters).

Report Period: 1/1/22 to 12/31/22


State: Utah

Fire Department: 57004 - North View FD

Fire Incident Type	# of Fires	% of Fires	Group Fires	% of Group
Structure Fires (110 - 123)	15	27.78%	2,019	30.56%
Vehicle Fires (130 - 138)	4	7.41%	1,070	16.19%
Outside Fires (140 - 173)	21	38.89%	3,139	47.51%
All Other Fires (100)	14	25.93%	379	5.74%
Total Fires	54	100.00%	6,607	100.00%



Number of Incidents



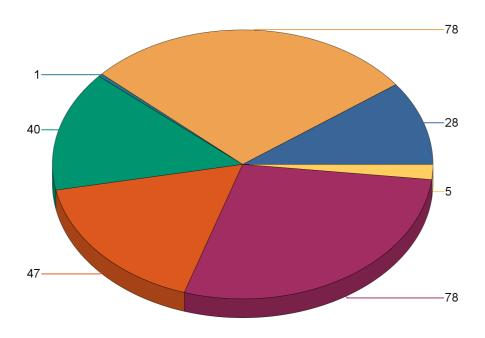
^{*} Legend shows Incident Type followed by Description (description shortened to 25 characters).

Report Period: 1/1/22 to 12/31/22


State: Utah

Fire Department: 57005 - Ogden FD

Fire Incident Type	# of Fires	% of Fires	Group Fires	% of Group
Structure Fires (110 - 123)	79	28.52%	2,019	30.56%
Vehicle Fires (130 - 138)	40	14.44%	1,070	16.19%
Outside Fires (140 - 173)	130	46.93%	3,139	47.51%
All Other Fires (100)	28	10.11%	379	5.74%
Total Fires	277	100.00%	6,607	100.00%



Number of Incidents



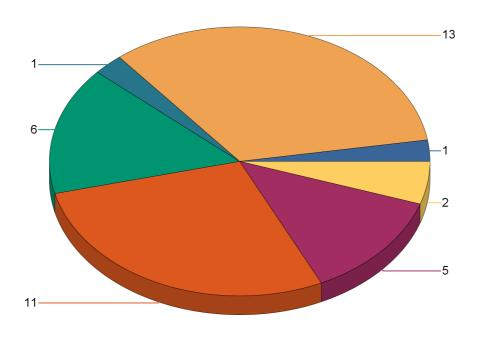
^{*} Legend shows Incident Type followed by Description (description shortened to 25 characters).

Report Period: 1/1/22 to 12/31/22


State: Utah

Fire Department: 57009 - Riverdale FD

Fire Incident Type	# of Fires	% of Fires	Group Fires	% of Group
Structure Fires (110 - 123)	14	35.90%	2,019	30.56%
Vehicle Fires (130 - 138)	6	15.38%	1,070	16.19%
Outside Fires (140 - 173)	18	46.15%	3,139	47.51%
All Other Fires (100)	1	2.56%	379	5.74%
Total Fires	39	100.00%	6,607	100.00%



Number of Incidents



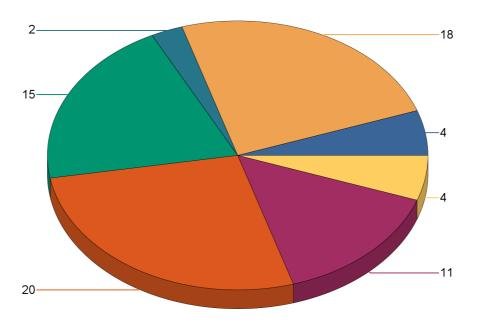
^{*} Legend shows Incident Type followed by Description (description shortened to 25 characters).

Report Period: 1/1/22 to 12/31/22


State: Utah

Fire Department: 57010 - Roy City Fire & Rescue

Fire Incident Type	# of Fires	% of Fires	Group Fires	% of Group
Structure Fires (110 - 123)	20	27.03%	2,019	30.56%
Vehicle Fires (130 - 138)	15	20.27%	1,070	16.19%
Outside Fires (140 - 173)	35	47.30%	3,139	47.51%
All Other Fires (100)	4	5.41%	379	5.74%
Total Fires	74	100.00%	6,607	100.00%



Number of Incidents



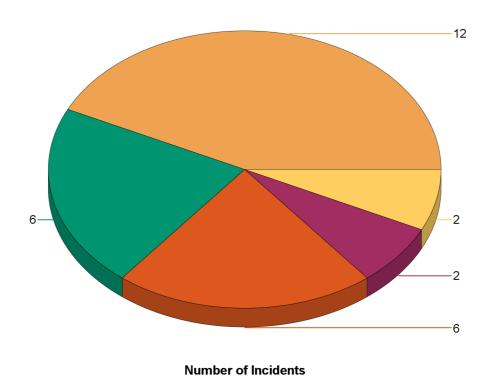
^{*} Legend shows Incident Type followed by Description (description shortened to 25 characters).

Report Period: 1/1/22 to 12/31/22

State: Utah

Fire Department: 57011 - South Ogden FD

Fire Incident Type	# of Fires	% of Fires	Group Fires	% of Group
Structure Fires (110 - 123)	12	42.86%	2,019	30.56%
Vehicle Fires (130 - 138)	6	21.43%	1,070	16.19%
Outside Fires (140 - 173)	10	35.71%	3,139	47.51%
All Other Fires (100)	0	0.00%	379	5.74%
Total Fires	28	100.00%	6,607	100.00%





^{*} Legend shows Incident Type followed by Description (description shortened to 25 characters).